Optimal Splitters for Database Partitioning with Size Bounds

Kenneth A. Ross* Department of Computer Science Columbia University New York, NY kar@cs.columbia.edu

ABSTRACT

Partitioning is an important step in several database algorithms, including sorting, aggregation, and joins. Partitioning is also fundamental for dividing work into equal-sized (or balanced) parallel subtasks. In this paper, we aim to find, materialize and maintain a set of partitioning elements (splitters) for a data set. Unlike traditional partitioning elements, our splitters define both inequality and equality partitions, which allows us to bound the size of the inequality partitions. We provide an algorithm for determining an optimal set of splitters from a sorted data set and show that it has time complexity $O(k \lg^2 N)$, where k is the number of splitters requested and N is the size of the data set. We show how the algorithm can be extended to pairs of tables, so that joins can be partitioned into work units that have balanced cost. We demonstrate experimentally (a) that finding the optimal set of splitters can be done efficiently, and (b) that using the precomputed splitters can improve the time to sort a data set by up to 76%, with particular benefits in the presence of a few heavy hitters.

1. INTRODUCTION

Partitioning is an important component of a scalable database system. It is commonly used for fundamental operations such as joins, aggregation, sorting, and dividing work into balanced pieces. Balanced pieces of work are relevant for parallel processing (to get good processor utilization) or memory-constrained processing (to get good spatial locality).

Current partitioning paradigms include hash-partitioning and range-partitioning [7]. A problem with both of these paradigms is that neither can guarantee a nontrivial upper-bound on the size of a partition. Common keys, sometimes known as "heavy hitters," may cause a partition to be much larger John Cieslewicz[†] Department of Computer Science Columbia University New York, NY johnc@cs.columbia.edu

than the average partition size. This is problematic for two reasons:

- If the complexity of processing each partition is superlinear in the partition size, such as for sorting, unbalanced partitions are potentially inefficient.
- If the partitioning is done to divide a job into pieces to be executed in parallel, an unbalanced partitioning could lead to an inefficient use of the parallel resources.

We propose an alternative range-partitioning scheme in which a table with N records is partitioned using a set of k distinct keys into 2k + 1 partitions. Unlike traditional rangepartitioning, our ranges involve strict inequalities, and we have k additional partitions explicitly devoted to single keys.

There are two main advantages to this scheme, which uses the same number of splitters as traditional range-partitioning. Firstly, we can provide an upper bound on the size of the inequality partitions in terms of the number of records within each partition. By choosing splitters that cover the heaviest hitters, we can ensure that no inequality partition contains more than $\lceil \frac{(N-k)}{(k+1)} \rceil$ elements. (This is a worst-case bound; we can often do better when there are heavy hitters as we will show in Section 3.)

Secondly, in a database context, one often can leverage the knowledge that an equality partition contains a single key to process the partition more efficiently. Examples include:

- For sorting, the partition does not need to be further processed.
- For aggregation, a scalar aggregation (with running aggregates in registers) is likely to be much more efficient than a grouped aggregate (with running aggregates in a hash table).
- For joins of fixed-length records, a matching key in a joined table can use a simple memcpy operation for the whole partition, rather than having to do key matching for every record.

The splitters can be computed either on-line or off-line. In an on-line computation, one could sample the column being partitioned. A sample of $O(\sqrt{N})$ elements appears to be a

^{*}Supported by NSF Grant IIS-0534389.

[†]Supported by a U.S. Department of Homeland Security Graduate Research Fellowship and NSF Grant IIS-0534389.

Permission to copy without fee all or part of this material is granted provided that the copies are not made or distributed for direct commercial advantage, the ACM copyright notice and the title of the publication and its date appear, and notice is given that copying is by permission of the ACM. To copy otherwise, or to republish, to post on servers or to redistribute to lists, requires a fee and/or special permissions from the publisher, ACM. *ICDT 2009*, March 23–25, 2009, Saint Petersburg, Russia. Copyright 2009 ACM 978-1-60558-423-2/09/0003 ...\$5.00

good choice [21]. Since the number of partitioning elements k is likely to be many orders of magnitude smaller than the number N of records, it is feasible to sample say 10k records from the table with cost negligible compared to the cost of a table scan. With such oversampling, it is highly likely that heavy hitters can be identified from the sample [10]. The algorithm for computing the splitters would then be the same as the off-line computation described below, but using the sample rather than the full data set.

In an off-line computation, one can compute an *optimal* set of splitters. In Section 2 we provide an algorithm for computing this optimal set from a sorted column in $O(k \lg^2 N)$ time. The sorted input could come from a tree index on the column, or from an explicit sort of the column itself. We have implemented this algorithm, and show that it is practical, taking fractions of a second for realistic memoryresident examples.

The algorithm simultaneously computes the exact count in each partition. The count can be an important piece of information. For example, it allows a partition-based sorting algorithm such as sample-sort [12] to partition the data into contiguous regions, so that each partition can be sorted in place to generate the final sorted result without further data movement.

The splitter structure can provide time savings at a fraction of the space cost of alternatives. For example, the C-Store system advocates the physical storage of multiple versions of a single table according to multiple sort keys [27]. For large tables, the number of physical representations would be limited by the amount of available storage and (depending on the implementation) by the cost of incremental maintenance for updates. Our splitter structure can save a substantial fraction of the sorting cost, using a data structure that is orders of magnitude smaller than a table or an index. (We will quantify these claims in Section 3.)

Precomputed splitters are also useful for partitioning on parallel machines to make sure that work is balanced across processors. In the case of a join, using a splitter set from one of the participating tables may give unbalanced partitions for the other table. We provide a modification of our optimal splitter finding algorithm that chooses an optimal splitter set for a pair of tables using a column (with a common domain) from each. This algorithm uses a cost function to give the best possible cost bound on the generated partitions for a given number of splitters. This algorithm uses $O(k \lg^3 N)$ time.

The obvious alternative to our splitter method is to use conventional range-partitioning, where the splitters are quantiles of the data set [9, 1, 20, 3]. For uniform datasets with many unique values, this alternative method is likely to do as well or better than our proposed method, for a fixed number of partitions, because (a) finding quantiles can be done with lower asymptotic complexity, and (b) our method will underutilize some of the partitions: equality partitions may contain just a few values.

However, when the distibution has even a few heavy hitter values, quantiles are problematic for partitioning because one value may appear as multiple quantiles. Consider using such quantiles as splitters, but eliminating duplicate quantiles so that all splitters are unique. Conventional range partitioning using these splitters in the presence of heavy hitters will create large partitions containing the heavy hitter value(s). Because conventional range partitioning provides no guarantees on equality within a partition, or on the partition size, the relatively large partitions containing heavy hitter values must be processed with the assumption that the values may not all be equal. In contrast, our splitters support equality partitions for heavy hitters in which an operation, such as sorting, can be optimized for a partition containing equal values. We substantiate these claims experimentally in Section 3.

In a database context, where skewed distributions are the rule rather than the exception [8], robustness to heavy-hitters is important. We argue that in the presence of heavy hitters our technique offers advantages over conventional partitioning that outweigh the few situations where conventional partitioning could be slightly better. Section 3.3 provides an experimental comparison of our technique with conventional range partitioning when used to accelerate sorting.

As well as providing the performance benefits mentioned above, a splitter set possesses many of the statistical properties of an equi-depth histogram, and can be used as such for approximate query processing [15] or for selectivity estimation of range predicates [2]. It can also provide exact selectivities for heavy hitters, like a compressed histogram [25].

An important contribution of this splitter technique is its robustness given any distribution. We provide guarantees on the size of the inequality partitions generated by the splitters, without requiring special knowledge about the input such as the number of unique keys or information about heavy hitters.

Section 2 presents the definition of splitters as well as splitter finding algorithms for single columns and multiple tables. An experimental evaluation of the splitter finding algorithm, efficient data set partitioning, a comparison with conventional range partitioning, and an application to sorting can be found in Section 3. We present refinements to these optimal splitters in Section 4. Section 5 presents related work. We conclude and discuss future work in Section 6. Proofs that are not in the main text can be found in Appendix A.

2. COMPUTING THE SPLITTERS

2.1 Terminology

We assume an ordered data type, such as a number or string, for the partitioning key. A set of k distinct keys s_1, \ldots, s_k called *splitters* defines 2k + 1 partitions:

- k equality partitions of the form $\{x | x = s_i\}, i = 1, \dots, k$.
- k-1 inequality partitions of the form $\{x|s_i < x < s_{i+1}\}, i = 1, \dots, k-1$.
- Two inequality partitions $\{x | x < s_1\}$ and $\{x | x > s_k\}$.

A table T may be distributed to partitions according to a splitter set; each record is mapped to a single partition based on the value of a particular column of T. The *breadth* of a splitter set for a table T is the maximum cardinality among all inequality partitions of T.

A splitter set S is *optimal* for table T and cardinality bound k if, among all splitter sets with at most k elements, S has minimal breadth for T. By limiting the size of the biggest inequality partition, optimality ensures that these partitions are (to the extent possible given the data distribution) well-balanced.

DEFINITION 2.1. A splitter s_i in a splitter set s_0, \ldots, s_m satisfies a bound b to the left in a sorted array r, if the inequality interval immediately to the left of s_i in r (either the leftmost inequality partition if i = 0, or one

2.2 Splitters for Single Columns

defined by s_{i-1} and s_i) has cardinality at most b.

We now present Algorithm 2.1 in Figure 1, a greedy algorithm that finds, if possible, a set of up to k splitters that yield breadth at most b for a given data set.

LEMMA 2.1. Algorithm 2.1 is correct. See Appendix A for proof.

COROLLARY 2.2. It is always possible to split N records using k splitters so that at most $\lceil \frac{N-k}{k+1} \rceil$ elements are in each inequality partition.

COROLLARY 2.3. A key that occurs at least $\lceil \frac{N}{k} \rceil$ times in a data set of size N must be represented in any optimal splitter set of size k.

PROOF. If not, then some inequality range would contain too many elements to be optimal. \Box

LEMMA 2.4. Algorithm 2.1 takes time $O(\min\{(N/b), k\} \lg N)$.

PROOF. The number of iterations is at most $min\{(N/b), k\}$. In each iteration, the work is $O(\lg N)$: the index of the first nonmatching key can be found by doubling the index range until a distinct key is found, then using binary search to locate the earliest nonmatch.

Algorithm 2.2 in Figure 2 uses a binary search with Algorithm 2.1 to find the best bound b for a data set, given k.

THEOREM 2.5. Algorithm 2.2 returns an optimal splitter set.

LEMMA 2.6. Algorithm 2.2 takes time $O(k \lg^2 N)$.

PROOF. The number of iterations is at most $\lg \lceil \frac{N-k}{k+1} \rceil$. In each iteration, the work is $O(k \lg N)$ by Lemma 2.4.

2.3 Multiple Tables

If two tables R_1 and R_2 are often joined on a shared attribute C, we might try to utilize a precomputed splitter set to make the join process more efficient. This would be a space-efficient alternative to materializing and maintaining the full join result. There are several alternative splitter choices, depending on the efficiency goal. In what follows we focus on the inequality partitions, since the equality partitions are easier to process (no key matching is needed) and they can be replicated/divided among processors if they are large [4].

If the partitioning step is a precursor to a hash join, then the goal might be to bound the size of the build partitions so that they fit in the appropriate level of the memory hierarchy, such as the L2 cache. With this in mind, one could use a precomputed splitter set for the smaller of the two tables (say R_2) to partition both tables. (Since the per-record build time is usually more than the per-tuple probe time, and since less memory is required, building on the smaller table is usually preferred.¹) Even though the size of the R_1 partitions may vary, the R_2 partitions will be bounded in size.

There are two drawbacks to this approach. Firstly, even if R_2 is the smaller table, it may happen that some R_1 partitions are smaller than the corresponding R_2 partitions. In that case, we have perhaps partitioned too finely, and a coarser set of splitters would have been optimal to achieve the given bound. Secondly, this partitioning scheme can lead to highly unbalanced partitions if the distribution of column C values in R_1 is very different from that of R_2 . In the context of partitioning for parallelism, such imbalance can lead to unnecessarily long latencies and/or processor underutilization.

Instead, we propose to construct a splitter set based on the sorted C columns from *both* tables. Let N_1 and N_2 be the cardinalities of R_1 and R_2 respectively. We let $r_1[0..N_1-1]$ and $r_2[0..N_2-1]$ denote the sorted lists of C values from R_1 and R_2 respectively.

We look for a set of splitters for the combination of r_1 and r_2 based on a *cost function*. For the join example above, a cost model for partitions of R_1 and R_2 with sizes p_1 and p_2 respectively might be:

$$cost(p_1, p_2) = build-cost(min(p_1, p_2)) +max(p_1, p_2)probe-cost(min(p_1, p_2))$$
(1)

Equation 1 expresses the preference for building the hash table on the smaller partition. The function's *build-cost* and *probe-cost* may themselves have parameters. For example, the probe cost may depend on the size of the hash table, such as whether it fits into the L2 cache or not. A more practical cost function would also take into account the number of columns in each of the participating tables. Despite the possible complexity of the *cost* function, it should be fairly

¹The build-cost for a hash join refers to the cost of building the hash table over the inner relation. The probe-cost for a hash join is the cost of probing the hash table over the inner relation with tuples from the outer (probe) relation.

Algorithm 2.1.

- Number of records $N \ge 1$, number of keys $k \ge 0$, bound $b \ge 1$, Records $r[0], \ldots, r[N-1]$ in ascending Input: key order.
- *Output:* Either (a) "error", indicating that the records cannot be split using k splitters in a way that ensures all inequality partitions have cardinality no more than b; or (b) A minimal-length sequence of up to k splitters (together with partition counts) that ensures all inequality partitions have cardinality no more than b.

Method: start=0; i=0;

while (start + b) < N { if $i \ge k$ return error; s[i] = key(r[start+b]); $next = index \ j \ of \ first \ record \ after \ r/start+b] \ with \ key(r/j) > key(r/start+b]), \ or \ N \ if \ no \ such \ j$ exists: prev = index m of earliest record before or at r[start+b] with r[m] = r[start+b];count[2i] = prev-start; // Even index counts are for inequality partitionscount/2i+1 = next-prev; // Odd index counts are for equality partitions start = next: i = i + 1;} count/2i = N-start; // final inequality partition return $s[0], \ldots, s[i-1], count[0], \ldots, count[2i];$

Figure 1: Algorithm for finding splitters on a single column.

Algorithm 2.2.

- Number of records $N \ge 1$, number of keys $k \ge 0$, Records $r[0], \ldots, r[N-1]$ in ascending key order. Input: A bound b and a sequence of up to k splitters that ensures all inequality partitions have cardinality *Output:*
- no more than b.
- $UpperB = \left\lceil \frac{N-k}{k+1} \right\rceil; /* Corollary 2.2*/$ Method: LowerB = 1;

Do a binary search on b between UpperB and LowerB, calling Algorithm 2.1 at each iteration. Move to the upper half when "error" is returned, and move to the lower half when b is feasible. When the smallest feasible value of b has been found, return b and the splitters provided by Algorithm 2.1 for that value of b.

Figure 2: Using Algorithm 2.1 to find the best bound for a given data set when partitioned by k splitters.

Algorithm 2.3.

Numbers $N_1, N_2 \geq 1$, number of keys $k \geq 0$, bound $b \geq 1$, Records $r_1[0], \ldots, r_1[N_1-1]$ in ascending Input: key order and $r_2[0], \ldots, r_2[N_2 - 1]$ in ascending key order.

Either (a) "error", indicating that the records cannot be split using k splitters in a way that ensures Output: all inequality partitions have cost no more than b; or (b) A minimal-length sequence of up to ksplitters that ensures all inequality partitions have cost no more than b.

```
Method:
             start_1 = 0; start_2 = 0; i = 0;
             while cost(N_1-start_1, N_2-start_2) > b {
                if i > k return error;
                find the largest q among \{r_1[start_1], \ldots, r_1[N_1-1], r_2[start_2], \ldots, r_2[N_2-1]\} such that
                   cost(c_1, c_2) < b, where
                   c_1 = number of keys less than q among r_1[start_1], \ldots, r_1[N_1 - 1];
                   c_2 = number of keys less than q among r_2[start_2], \ldots, r_2[N_2 - 1];
                s/i = q;
                start_1 = index \ j_1 \ of \ first \ record \ in \ r_1 \ with \ r_1[j_1] > q, \ or \ N_1 \ if \ no \ such \ j_1 \ exists;
                start_2 = index \ j_2 \ of \ first \ record \ in \ r_2 \ with \ r_2[j_2] > q, \ or \ N_2 \ if \ no \ such \ j_2 \ exists;
                i = i + 1;
             }
```

return s[0], ..., s[i-1];

Figure 3: Finding splitters for multiple tables.

Algorithm 2.4.

Input: Numbers $N_1, N_2 \ge 1$, number of keys $k \ge 0$, Records $r_1[0], \ldots, r_1[N_1 - 1]$ in ascending key order, and records $r_2[0], \ldots, r_2[N_2 - 1]$ in ascending key order.

Output: A bound b and a sequence of up to k splitters that ensures all inequality partitions have cost no more than b.

Method: $UpperB = cost(N_1, N_2);$ LowerB = cost(0, 0); $Do \ a \ binary \ search \ on \ b \ between \ UpperB \ and \ LowerB, \ calling \ Algorithm \ 2.3 \ at \ each \ iteration. Move to the upper half \ when \ "error" \ is \ returned, \ and \ move \ to \ the \ lower \ half \ when \ b \ is \ feasible. When \ the smallest \ feasible \ value \ of \ b \ has \ been \ found, \ return \ b \ and \ the \ splitters \ provided \ by \ Algorithm \ 2.3 \ for \ that \ value \ of \ b.$

Figure 4: Using Algorithm 2.3 to find the best bound for a given data set when partitioned by k splitters.

obvious that any realistic cost function must be monotonic in both p_1 and p_2 . Adding more records to the build and/or probe phases can only increase the cost of the join, all else remaining equal. In what follows, we assume only that we are given an integer cost function that (a) is monotonic, and (b) gives equal weight to all records in a table. (Condition (b) is necessary if we wish to compute the cost based simply on counts.)

A set of splitters defines partitions in both r_1 and r_2 . The *cost* function for a partitioning range can be calculated from the number of records in each list that fall within the partition's range.

Our problem can now be phrased as follows: Find a set of up to k splitters for r_1 and r_2 such that the biggest *cost* among all inequality partitions is minimized. A splitter set is *optimal* if it meets this condition.

For a fixed monotonic *cost* function, we can modify Algorithm 2.1 to give Algorithm 2.3 in Figure 3. We omit the count calculations for brevity.

LEMMA 2.7. Algorithm 2.3 is correct. See Appendix A for proof.

The asymptotic complexity is slightly higher that Algorithm 2.1, due to the complexity of the step that determines the largest q value.

LEMMA 2.8. Let $N = N_1 + N_2$ be the total size of the input. Algorithm 2.3 takes time $O(k \lg^2 N)$.

PROOF. The number of iterations is at most k. In each iteration, the work is $O(\lg^2 N)$ for the step to find the largest q. One can use an exponentially expanding search followed by binary search to find the appropriate q. Within that loop, we perform a similar search to find the latest value in each input array that is less than q, in order to compute c_1 and c_2 . \Box

Figure 4 shows Algorithm 2.4 for finding the best partitioning bound for multiple tables.

THEOREM 2.9. Algorithm 2.4 returns an optimal splitter set.

Processor	Core 2 Duo 2.4 GHz (E6600)	
RAM	4 GB	
L2 Cache	4 MB	
TLB	256 entries [5]	
Operating System	Linux $(2.6.18 \text{ kernel})$	
C++ Compiler	GCC 4.1.1	
Compiler Options	-O3 -funroll-loops -msse2	

Table 1:	Experimental	Platform
----------	--------------	----------

LEMMA 2.10. Let $N = N_1 + N_2$ be the total size of the input to Algorithm 2.4, and suppose that the cost function is bounded above by a polynomial function of its inputs. Then Algorithm 2.4 takes time $O(k \lg^3 N)$.

PROOF. The number of iterations is at most $\lg(cost(N_1, N_2) - cost(0, 0))$. For a polynomially bounded cost function, $\lg(cost(N_1, N_2) - cost(0, 0)) = O(\lg N)$. In each iteration, the work is $O(k \lg^2 N)$ by Lemma 2.8.

3. EXPERIMENTAL EVALUATION

We implemented the splitter-finding and partitioning algorithms in C++ and performed an experimental evaluation on real hardware: an unloaded Linux server with an Intel Core 2 Duo processor. The specifications of our experimental platform are in Table 1. Although the Core 2 Duo processor has two cores, our implementation is single threaded and only one processor core was used during the experiments. For all experiments, the input is memory resident before timing begins.

We conducted experiments with a number of input distributions that are encountered in practice: (1) uniform, (2) sorted, (3) heavy hitter, (4) sequential, (5) zipf, (6) self-similar, and (7) moving cluster. The methods described in Gray et al. [8] were used to generate the probablistic distributions. In all cases, the input consisted of 1 GB of 16 byte tuples, for a total of 2^{26} tuples. Each tuple contains an 8 byte partitioning key and an 8 byte payload, which could be a record ID. For each distribution type we generated input with 2^a unique partitioning key values, where $a = 1, 2, \ldots, 24$.

In the heavy hitter input, one value accounts for 50% of the partition keys, while the other values are chosen uniformly

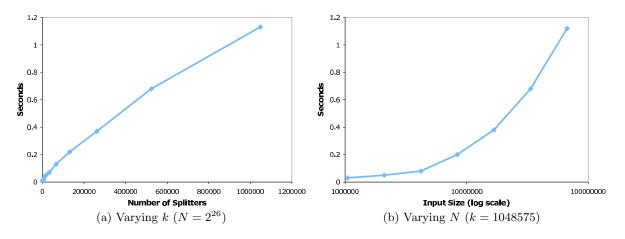


Figure 5: Time to find splitters on uniform input.

from the other partition keys. The sequential distribution consists of input records in segments, each consisting of a numerically increasing sequence of partition values. For example, with 10000 partition values, the sequence of partition values would be $1, 2, \ldots, 10000, 1, 2, \ldots, 10000, 1, 2, \ldots$. The self-similar distribution uses an 80-20 proportion, and the Zipf distribution uses an exponent of 0.5. In the moving-cluster distribution with $c \geq W$, record number i is chosen uniformly from the range $\lfloor (c-W)i/r \rfloor$ to $\lfloor (c-W)i/r+W \rfloor$, where c is the target partition key cardinality, r is the number of records, and W is a window size. For c < W moving-cluster reverts to a uniform distribution. We use W = 1024.

3.1 The Splitter-Finding Algorithm

We implemented the splitter-finding algorithm in C++ to empirically verify its running time and confirm its practicability. Figure 5 shows the time required to find k splitters on uniform, sorted input of size N. This time does not include the time to sort the input. The predicted $O(klg^2N)$ running time is confirmed: Figure 5(a) shows the running time to be O(k) and Figure 5(b) shows the running time to be quadratic in lgN. For 1 GB of input, a reasonable number of splitters can be found in one second or less, making splitter-finding a relatively inexpensive database task.

The data structure for partitioning requires an array of the k splitters as well as the starting offsets for each of the 2k+1 partitions. Because of the way our optimized key searching works (see Section 3.2), the splitter array must be of length $2^n - 1$.² Our keys are 8 bytes, so our splitters are 8 bytes as well. We use 4 byte offsets, giving a total data structure size of about 16k + 4 bytes. For most of our experiments we use k = 511, which fully utilizes the splitter array $(2^9 - 1 = 511)$ and yields a total size of almost 8KB. The L1 cache size is 32KB, meaning that the search step for partitioning is entirely L1 cache resident. Given that the experimental data sets are 1GB in size and the splitter array described above is only 8KB, the partitioning data structures for 511 splitters have a storage overhead of only 0.00076%. This means that storing precomputed splitters for different sort properties is

not costly in terms of space overhead, and as we will see in Section 3.3 such splitters greatly accelerate resorting the data.

Figure 6 shows the sizes of the partitions created by 511 splitters on uniform input with (a) 2048 distinct keys and (b) 2040 unique keys. The blue data points represent the sizes of equality partitions and the red data points represent the sizes of the inquality partitions. The horizontal, dotted green line shows the maximum inquality partition size bound. For 2048 unique keys, shown in Figure 6(a), the bound does not appear to be very tight, because there are only two inequality partitions whose size is close to the bound. Because the number of splitters is one less than a power of 2 and 2048 is a power of 2, this distribution represents a type of worst case situation. One could attempt to partition using a tighter bound, but it would not succeed. There are 511 equality partitions, which will account for 511 of the 2048 unique keys, leaving 1537 keys to be distributed among the 512 inequality partitions, or just barely more than three keys per partition. Because there are a fixed number of inequality partitions, by the pigeon hole principle one of the partitions would have to hold at least four keys. In contrast, a uniform distribution with 2040 unique keys as shown in Figure 6(b) exhibits a much tighter bound because there are now just under three keys per inequality partition on average.

The robustness of the splitters for distributions with heavy hitters is demonstrated in the case of a Zipf input, as shown in Figure 7. In this case, we see that the largest partitions are equality partitions that effectively capture all heavy hitters. The inequality bound is an order of magnitude smaller than the size of the largest equality partition. Because there are no or few values between heavy hitter values, some inequality partitions are empty (the flat red line at the right of the chart). We argue that this is a small price to pay for robust guarantees on the size of inequality partitions, as well as the special equality handling of heavy hitters, without needing to know anything about the input distribution.

3.2 Efficient Partitioning

In order to make the partitioning step as efficient as possible, we hand-optimized the partitioning code. We used some

²If the number of splitters desired is not one less than a power of two, a full-sized splitter array must still be used, but the unused splitters are filled with dummy values so that the search works correctly.

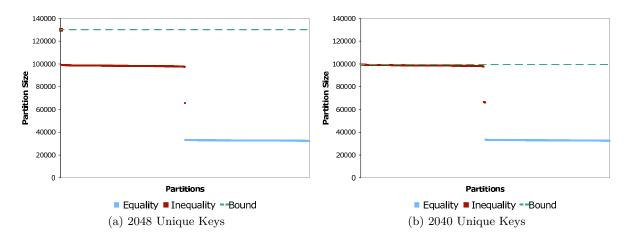


Figure 6: Partition sizes on uniform input using 511 splitters, sorted largest to smallest.

of the same optimization methods described by Sanders and Winkel for their sample-sort algorithm [26]: (a) we used conditional move instructions rather than branches, to avoid misprediction penalties and to convert control dependencies into data dependencies; (b) we instructed the compiler to unroll the inner loop (which uses a fixed partitioning depth), and we processed multiple³ keys at a time to expose a higher degree of instruction-level parallelism; (c) we invoked the compiler with flags allowing it to use instructions (in particular, conditional moves) specific to the hardware platform (see Table 1); (d) we allocated memory to exactly fit the partitions, so no end-of-partition check is needed when incrementing the partition index. However, unlike [26], our algorithm handles both equality and inequality partitions, with no extra work in the inner loop. Our partitioning implementation works for numbers and short (≤ 8 byte) strings. The cost for variable length strings or user-defined data types would be higher. Nevertheless, numeric codes representing row ids are common in databases and are typical of columns on which partitioning would take place. Listing 8 shows the method for finding the appropriate partition for a key; the generated machine code contained no conditional branch instructions.

In order to ensure that the conditional moves were generated as outlined in Figure 8, using a single compare instruction, we had to write the first three lines of the inner loop in assembly language. We also write to each partition starting at a random location, and then wrap around at the end of the partition. This randomness helps avoid degenerate behaviors, such as repeated conflict misses in the TLB when the partitions have size that is a large power of 2. Other differences from the sample-sort of [26] include: (a) we assume that the splitters and partition counts are precomputed, so we can avoid the sampling and counting steps of samplesort; (b) our splitters are guaranteed to be optimal; (c) for equality partitions, we avoid the recursive sort step entirely.

Figure 9(a) shows the performance of our partitioning implementation on the various input distributions. The spike in execution times around 511 to 1023 unique keys is due to

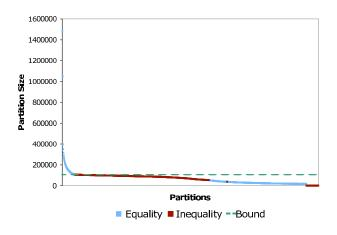


Figure 7: Partition sizes on Zipf input using 511 splitters, sorted largest to smallest.

TLB thrashing. As the number of unique keys in the distributions requires more active output partitions than the TLB can cover, partitioning time increases.⁴ The sorted distribution does not experience this TLB coverage problem because consecutive input tuples map to the same partition. Even considering the TLB overhead, partitioning is very efficient on all distributions.

Based on performance measurements, an average of 93 instructions are required to locate an element's partition and then copy it into that partition. On uniform input, our partitioning implementation retires between 1.1 and 1.68 instructions per cycle (IPC), depending on the number of unique keys. This is a reasonable IPC considering that each element processed requires reading from and writing to RAM. An improvement in IPC may be possible, but we leave further optimization to future work.

As the number of splitters used increases, as shown in Figure 9(b), the partitioning cost increases. This is because good partitioning performance relies on fast, cache-resident

 $^{^{3}\}mathrm{Three}$ keys at a time appeared to work best on our platform.

 $^{^4\}rm Using$ large memory pages may help mitigate this problem by increasing the TLB coverage, but such issues are beyond the scope of this paper.

```
int findpartition(N, d, k, p) {
    // N = number of keys, one less than a power of 2; d = lg(N+1);
    // k = search key; p[1..N] is the partitioning array, p[0] contains -MAXINT
    lo = 0; hi = N + 1; mid = hi >> 1; // shift is division by 2
    for(i = 0; i < d; i ++) { // loop can be unrolled if d is fixed
        CMP k, p[mid]; // compare key with p[mid]
        CMOV1 hi, mid; // if key smaller, move hi down
        CMOVg lo, mid; // if key larger, move low up
        mid = (low + hi) >> 1; // if key equal, do nothing to low or hi!
    }
    temp = mid << 1; // even numbers are inequality partitions
}</pre>
```

Figure 8: Code for finding a partition for a key.

access to the partitioning data structures, such as the splitters and partition offsets. When that data does not fit in the cache, each tuple processed from a uniformly distributed input causes many cache misses in both the binary search and offset lookup, slowing performance dramatically.

3.3 Application: Sorting

We apply our partitioning implementation to improve the performance of recreating a sorted data set. Suppose that at some point in the past, the data set was sorted and splitters calculated. The data set has since lost that sort property; for instance, it may have been sorted on a different attribute. To sort this data set, we first partition it and then apply std::sort to each of the inequality partitions. We choose to compare against std::sort from the GCC STL library, which uses a quicksort variant called Introsort [22], because it is regarded as one of the fastest general purpose sorting implementations [26].

Figure 10(a) shows the improvement achieved by various numbers of splitters on one uniform data set. The best performance is achieved when the number of splitters is 255 or 511. For 255 and greater numbers of splitters, the inequality partitions fit within the L2 cache of our processor, resulting in cache resident sorting tasks. At 511 splitters, the splitter data structures needed for partitioning are also L1 resident, resulting in more efficient partitioning. Increasing the number of splitters beyond this point actually results in lower improvement or even worse performance than std::sort. This is because the partitioning step becomes more expensive as the splitter data structures cease to be L1 and then L2 cache resident as well increased cache pressure caused by more output partitions. For all subsequent experiments, 511 splitters are used.

Figure 10(b) shows the improvement of our partition-thensort approach to simply sorting the entire data set with std::sort on multiple input distributions. To provide an idea of sort cost on our experimental platform, consider the case of sorting 1 GB of input with 2^{24} unique keys. Sorting with std::sort takes 10.5 seconds. In contrast, our approach takes 7.89 seconds, with 2.09 seconds spent partitioning and 5.8 seconds spent sorting the inquality partitions with std::sort. The partition-then-sort approach performs well, particularly if heavy hitters are present in the input. For instance, regardless of the distribution, when the number of unique keys is less than the number of splitters, partitioning will place almost all tuples into equality partitions that do not require further sorting. In Figure 10(b), this is the reason for the better than 60% improvement over naive std::sort for all distributions when the number of unique keys is less than 511, and the maximum improvement is 76%. The heavy hitter, Zipf, and self-similar distributions show an improvement of at least 25% in all experiments. This is due in large part to the guarantee that heavy hitters will be placed in equality partitions that do not require further sorting.

Sorted and moving cluster benefit the least from partitioning. In the case of sorted input, partitioning is unnecessary, but it does provide a small benefit by creating smaller chunks of the data set to be sorted, resulting in better cache usage. The clustering present in the moving cluster input provides some of the benefit of partitioning, resulting in faster sort times that make it more difficult for partitionthen-merge to show an improvement. This is because elements in the moving cluster data set are already close to their final sorted partition. Therefore, initial quicksort partitioning passes do not need to swap elements, leading to fast execution because there is good branch prediction and no data movement. When elements must be swapped, they are only moved within a small region of the input, which is more likely to be cache resident.

After initially falling, partition-then-sort performance improvement on the sequential distribution increases as the number of unique keys in the data set becomes quite large. This is likely because std::sort, which uses Introsort [22], chooses poor pivots. Introsort may detect the poor pivot choices and switch to another sorting algorithm (heapsort) that is less efficient than quicksort, but does not have as bad a worse-case running time.

Figure 11 shows a comparison of the total time to sort when using std::sort alone or accelerated by conventional range partitioning or our optimal equality splitter technique. When conventional range partitioning is used, twice as many splitters are computed so that the number of output parti-

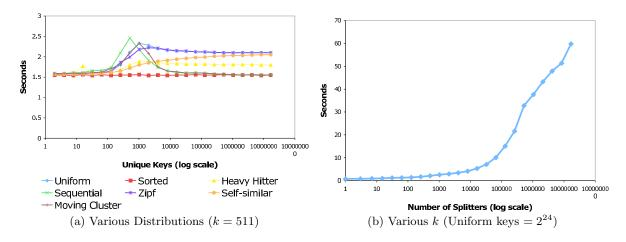
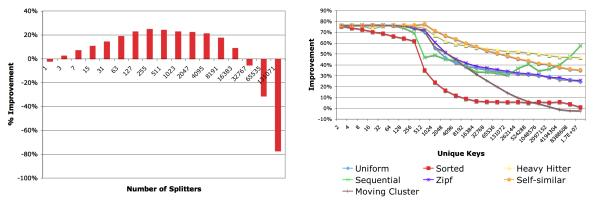


Figure 9: Partitioning performance



(a) Varying the number of splitters with 2^{24} unique (b) Varying the number of unique keys with k = 511 keys.

Figure 10: Partition-then-sort improvement over std::sort.

tions is the same as with the equality splitters. The splitters are computed as described in Section 4.3. As with the optimal equality splitters, the conventional range splitters also record the size of each partition so partitioning with the range splitters requires only one pass. When partitioning with range splitters we use a similarly optimized search as that shown in Listing 8.

In the presence of heavy hitters (Fig. 11(b) and 11(c)) the optimal splitters accelerate the sort by placing the heavy hitters in equality partitions that are trivially sorted. For the uniform distribution, Fig. 11(a), our splitter technique is only better than range partitioning when the input cardinality is less than or close to the number of equality partitions. In that case, the partitioning step effectively sorts most of the data. For larger input cardinalities, our splitters and range splitters perform similarly and for, reasons noted above, are out performed by std::sort on very large input cardinalities.

Compared to Sanders and Winkel [26] we do not require a sampling or counting step (the splitters are precomputed) and we have special handling for equality partitions, which do not need to be sorted after partitioning. Also, unlike [26], our evaluation considers a variety of data distributions.

4. **REFINEMENTS**

A number refinements of this splitter finding technique are possible. We sketch some refinements in this section.

4.1 A Hierarchy of Splitters

Unfortunately, there is no guarantee that an optimal set of splitters for k = x has any intersection with the optimal set of splitters for k < x. So in general it is not possible to take a subset of the splitters to use for smaller partitioning factors.

Fortunately, both the space and time requirements for computing and representing the splitters is linear in k. Thus, given a maximum k value of K, we can compute splitter sets of size $1, 2, 4, 8, \ldots, K$ with total cost approximately double that of computing just the K-splitters alone. Having a set of variable granularities will allow one to partition to the extent needed for the particular operation (and no more).

4.2 Incremental Maintenance

The counts can be incrementally maintained over time as database updates occur. A large number of updates might

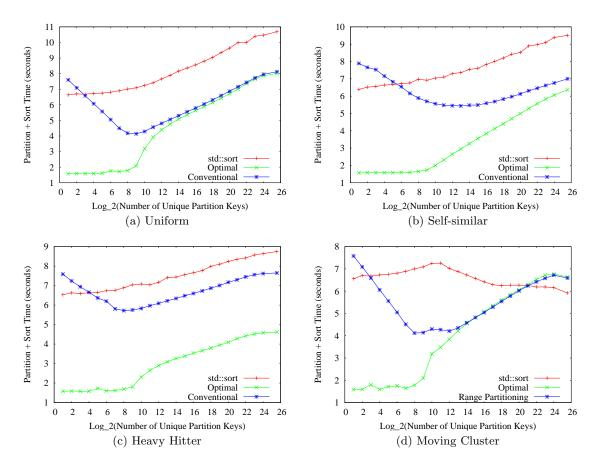


Figure 11: Total time to partition and sort various input distributions. k = 511 for our optimal equality partitioning and k = 1023 for conventional range partitioning.

create new heavy hitters and cause the splitters to no longer be optimal. Periodic recomputation of the splitters would be required to bound the divergence from optimality. In situations such as data warehousing that do updates in batches, new optimal splitters could be computed during the batch update window. Despite the possible divergence from optimality, the maintained counts still provide a bound on the size of the inequality partitions.

4.3 Splitters without Equality

An easy change to Algorithm 2.1 allows us to create optimal splitters for conventional range partitioning without equality by combining pairs of neighboring equality and inequality partitions. Algorithm 2.2 can be used with the new version of Algorithm 2.1, though it no longer provides a guarantee on partition size. We use splitters computed in this manner as our conventional range splitters in Section 3.3.

The step in Algorithm 2.1 that finds the last equality value for the current partition is similar to eliminating duplicate quantile values in the presence of heavy hitters. Compared to naive quantile finding, our method can find more unique splitters, which results in a potentially smaller maximum partition size. To illustrate this difference, consider the input 1, 1, 1, 2, 2, 2, 2, 2, 2, 4, 5,

6, 7, 8. If we would like to find three splitters using quantiles, the quantiles from the input would be 2, 2, 5. After eliminat-

ing duplicates, the splitters would be 2 and 5. In contrast, using our method would choose as splitters: 1, 2, 6.

4.4 Higher Dimensions

Histograms over multiple dimensions are used to estimate selectivities and provide approximate query answers when dimensions are correlated (see [13] for a survey). Multidimensional partitioning might also be useful for making database operators more efficient. Examples include partitioning a data set according to a composite key, and partitioning a table on one attribute while at the same time applying a selection condition on another attribute. Finding optimal partitioning elements in two or more dimensions is NP-complete [23], and so we expect to be satisfied with efficiently computable heuristic algorithms.

There are a number of well-known data structures for multidimensional data access [6]. Many of these data structures take balanced partitioning into account when choosing partitioning dimensions and values. One could construct one of these tree-based data structures and store just the partitioning elements from the higher levels of the tree. However, none of these structures pay special attention to equality on the splitter values, meaning that a heavy hitting point (or plane) in multidimensional space could cause a major imbalance in the tree. There are several ways one could generalize our approach to higher dimensions. One could find k_x optimal x-splitters and k_y optimal y-splitters in a one-dimensional fashion, and then define a grid of $(2k_x + 1)(2k_y + 1)$ partitions. Alternatively, one could find k_x optimal x-splitters, and then find k_y optimal y-splitters within each x-partition. This second approach requires more splitters, but can better handle correlated dimensions. One could even balance the assignment of y-splitters to x-partitions so that x-partitions with a wider y range get more y splitters.

Even though the one-dimensional choices are optimal, these approaches do not ensure that the cardinality bound of the two-dimensional regions is optimal. The optimality of onedimensional projections of a multidimensional partitioning structure is the best guarantee one can achieve in polynomial time, given the NP-completeness of the multidimensional problem, unless P=NP.

5. RELATED WORK

There has been much work on histogram construction for database applications [13], but most of this work has been focused on the problems of approximate query processing [15] and/or selectivity estimation [2]. As a result, the desired error metric may be different. For example, Ioannidis and Poosala define a notion of "V-optimality" based on the sumsquared error [14]. Jagadish et al. provide a dynamic programming algorithm for calculating histograms that are optimal according to an arbitrary error metric [17]. However, this algorithm takes time $O(kN^2)$ in the worst case, making it impractical for large data sets containing tens of millions of records. Also, it does not do any special processing for heavy hitters. Compressed histograms [25] set aside some space to keep values with high frequencies in singleton buckets. However, compressed histograms have not previously been used to save work in database operators for singleton partitions. Muthukrishnan et al. have shown that optimal rectangular partitioning in two or more dimensions is NP-hard [23].

Poosala and Ioannidis study histograms for estimating the size of a join result [24], and show that the lowest sumsquared error is achieved using two V-optimal histograms on the input relations' join columns. They also use a cost function to compute balanced partitions for a parallel join. Their cost function uses the two separate V-optimal histograms on the participating tables to determine the workload distribution. For us, the cost function is used to determine a single splitter set for the tables considered jointly. Further, our notion of optimality that is based on the maximum partition cost more directly matches the load-balancing application, where one has to wait until the termination of the slowest partition. Most other previous work on load balancing joins for parallelism handles skew only on the build relation [19, 11, 4]

Efficiently computing quantiles [9, 1, 20] and using those quantiles as splitters has been proposed [3], but as stated in the introduction, heavy hitters pose a challenge for those techniques. In somewhat related work, Iyer et al. [16] show how to efficiently compute percentiles over many sorted runs, for the purpose of merging the runs. This differs from our work because our technique produces splitters sufficient for repartitioning the relation if it loses its sort property. Additionally, our splitter technique has the added benefits of both guranteeing a bound on the size of inequality partitions and placing heavy hitter values in equality partitions which we have demonstrated has particular benefit for applications, such as sorting, that can optimize the processing of equality partitions.

Khanna et al. [18] study the problem of partitioning an array into contiguous regions so that the weight of each region is minimized. An example weight function that is relevant for load-balancing applications is the sum of the array values within the region. An $O(n \log n)$ time algorithm is described. The main difference between that work and the present work is that we have two classes of partition (equality and inequality partitions) that have different optimization criteria. In particular, the size of the largest inequality partition is minimized, while the size of the equality partitions can be arbitrarily large.

6. CONCLUSION AND FUTURE WORK

In this paper we have introduced a novel method for efficiently extracting optimal splitters for database partitioning from a sorted data set. We use these splitters to create both equality and inequality partitions, and guarantee size bounds on the inequality partitions. The data structures required to support splitter calculation and partitioning require a very small amount of storage overhead, making the calculation and storage of optimal splitters a low cost operation. These optimal splitters can be used to create partitions with guaranteed size bounds, improving the performance of sorting, joins, aggregation and parallel processing.

We have validated the running time and partition bound guarantees experimentally, by implementing these algorithms on real hardware. We also show an efficient partitioning implementation that avoids conditional branches when calculating to which partition an element belongs. We further demonstrate that the splitters are robust regardless of the distribution of the data set. Finally, we use the optimal splitters and our partitioning implementation to improve the performance of sorting various 1GB data sets by up to 76% over std::sort.

One avenue for future work is to extend partitioning with size bounds to hash partitioning. Perhaps one could place heavy hitters in special buckets within the hash table. Nevertheless, creating hash buckets that are optimally balanced seems like a difficult problem. We also plan to develop an efficient parallel implementation of the splitter-finding and partitioning algorithms for use on a multi-core architecture.

7. REFERENCES

- [1] R. Agrawal and A. Swami. A one-pass space-efficient algorithm for finding quantiles. In *COMAD*, 1995.
- [2] S. Chaudhuri. An overview of query optimization in relational systems. In *PODS*, pages 34–43, 1998.
- [3] D. J. DeWitt, J. F. Naughton, and D. A. Schneider. Parallel sorting on a shared-nothing architecture using probabilistic splitting. In *Conf. on Parallel and Dist. Info. Sys.*, pages 280–291, 1991.
- [4] D. J. DeWitt, J. F. Naughton, D. A. Schneider, and S. Seshadri. Practical skew handling in parallel joins.

In VLDB, pages 27–40, 1992.

- [5] J. Doweck. Inside intel core microarchitecture. In Hot Chips, August 2006.
- [6] V. Gaede and O. Günther. Multidimensional access methods. ACM Comput. Surv., 30(2):170–231, 1998.
- [7] S. Ghandeharizadeh and D. J. DeWitt. Hybrid-range partitioning strategy: A new declustering strategy for multiprocessor database machines. In *VLDB*, pages 481–492, 1990.
- [8] J. Gray, P. Sundaresan, S. Englert, K. Baclawski, and P. J. Weinberger. Quickly generating billion-record synthetic databases. In *SIGMOD*, pages 243–252, 1994.
- [9] A. P. Gurajada and J. Srivastava. Equidepth partitioning of a data set based on finding its medians. In *Applied Computing*, pages 92–101, 1991.
- [10] P. J. Haas and A. N. Swami. Sampling-based selectivity estimation for joins using augmented frequent value statistics. In *ICDE*, pages 522–531, 1995.
- [11] K. A. Hua and C. Lee. Handling data skew in multiprocessor database computers using partition tuning. In *VLDB*, pages 525–535, 1991.
- [12] J. Huang and Y. Chow. Parallel sorting and data partitioning by sampling. In Proc. of Symposium on Parallel Algorithms and Architectures, pages 627–631, 1983.
- [13] Y. E. Ioannidis. The history of histograms (abridged). In VLDB, pages 19–30, 2003.
- [14] Y. E. Ioannidis and V. Poosala. Balancing histogram optimality and practicality for query result size estimation. In SIGMOD, pages 233–244, 1995.
- [15] Y. E. Ioannidis and V. Poosala. Histogram-based approximation of set-valued query-answers. In *VLDB*, pages 174–185, 1999.
- [16] B. R. Iyer et al. Percentile finding algorithm for multiple sorted runs. In VLDB, pages 135–144, 1989.
- [17] H. V. Jagadish, N. Koudas, S. Muthukrishnan, V. Poosala, K. C. Sevcik, and T. Suel. Optimal histograms with quality guarantees. In *VLDB*, pages 275–286, 1998.
- [18] S. Khanna, S. Muthukrishnan, and S. Skiena. Efficient array partitioning. In *ICALP*, pages 616–626, 1997.
- [19] M. Kitsuregawa and Y. Ogawa. Bucket spreading parallel hash: A new, robust, parallel hash join method for data skew in the super database computer (sdc). In VLDB, pages 210–221, 1990.
- [20] G. S. Manku, S. Rajagopalan, and B. G. Lindsay. Approximate medians and other quantiles in one pass and with limited memory. In *SIGMOD*, pages 426–435, 1998.
- [21] C. Martínez and S. Roura. Optimal sampling strategies in quicksort and quickselect. SIAM J. Comput., 31(3):683–705, 2001.
- [22] D. R. Musser. Introspective sorting and selection algorithms. Softw., Pract. Exper., 27(8):983–993, 1997.
- [23] S. Muthukrishnan, V. Poosala, and T. Suel. On rectangular partitionings in two dimensions: Algorithms, complexity, and applications. In *ICDT*, pages 236–256, 1999.
- [24] V. Poosala and Y. E. Ioannidis. Estimation of

query-result distribution and its application in parallel-join load balancing. In VLDB, pages 448–459, 1996.

- [25] V. Poosala, Y. E. Ioannidis, P. J. Haas, and E. J. Shekita. Improved histograms for selectivity estimation of range predicates. In *SIGMOD*, pages 294–305, 1996.
- [26] P. Sanders and S. Winkel. Super scalar sample sort. In European Symposium on Algorithms, pages 784–796, 2004.
- [27] M. Stonebraker, D. J. Abadi, A. Batkin, X. Chen, M. Cherniack, M. Ferreira, E. Lau, A. Lin, S. Madden, E. J. O'Neil, P. E. O'Neil, A. Rasin, N. Tran, and S. B. Zdonik. C-store: A column-oriented DBMS. In *VLDB*, pages 553–564, 2005.

APPENDIX

A. SUPPLEMENTARY PROOFS

LEMMA A.1. Algorithm 2.1 satisfies the following loop invariant immediately before the if statement: Either i = 0, or there is no set of i splitters for r[0],...,r[N-1] that extends further to the right than s[i-1]while satisfying the bound b to the left of each splitter.

PROOF PROOF OF LEMMA A.1. The proof is by induction. The base case i = 0 is trivial. Suppose the invariant holds for $i = m \ge 0$. We show it also holds for i = m + 1. By the induction hypothesis, either m = 0, or m > 0 and no set of m splitters that satisfies the bound b on the left of each splitter, extends beyond s/m-1.

If m > 0, let j be the index of the first element r[j] with r[j]>s[m-1], as in Algorithm 2.1. The maximal extension beyond s[m-1] (that satisfies the bound b between s[m-1] and s[m]) occurs when s[m]=r[j+b] as ensured by Algorithm 2.1. If a smaller value of s[m] was chosen, it would not extend as far to the right in r. If a larger value of s[m] was chosen, then the inequality partition between s[m-1] and s[m] would violate the bound b. The reasoning for m = 0 is similar, considering the leftmost inequality partition. \Box

The following is a proof of Lemma 2.1:

PROOF. Algorithm 2.1 is guaranteed to terminate because i is incremented on every iteration, and the loop terminates (at the latest) when $i \ge k$.

We first need to prove that when Algorithm 2.1 produces a set of i splitters, that there are at most k of them, that i is minimal, and that the inequality partitions they define satisfy the bound b. (The correctness of the counts is straightforward.) By construction, we can only exit the while loop when $i \leq k$, so there are at most k splitters returned. Also by construction, the splitters are located at most b elements to the right of the first element non included as a previous splitter. Thus, all ranges to the left of a splitter satisfy the bound. The minimality of i follows for Lemma A.1. Finally, the loop ends when there are no more than b elements remaining to the right of the final splitter. This concludes the first part of the proof.

We now need to prove that when Algorithm 2.1 returns "error", it is impossible to find any set of at most k splitters that satisfy the bound b. If k = 0, then the algorithm returns error if and only if b < N, which is correct. For what follows, we assume k > 0.

Assume that Algorithm 2.1 returns error, which must happen in the if statement. Since k > 0, i = k > 0 and by Lemma A.1, there is no set of k splitters for r[0],...,r[N-1] that extends further to the right than s[k-1] while satisfying the bound b to the left of each splitter. By the while condition, (start + b) < N, and so there are more than b elements in the rightmost inequality partition. Thus no set of k splitters that satisfy the bound b exists. \Box

The following is a proof of Lemma 2.7:

PROOF. A result analogous to Lemma A.1 holds, due to the monotonicity of the cost function. The remainder of the proof is similar to the proof of Lemma 2.1. \Box