# **Schema Polynomials and Applications**

Kenneth A. Ross \*

Columbia University kar@cs.columbia.edu

Julia Stoyanovich †

Columbia University jds1 @cs.columbia.edu

#### **ABSTRACT**

Conceptual complexity is emerging as a new bottleneck as data-base developers, application developers, and database administrators struggle to design and comprehend large, complex schemas. The simplicity and conciseness of a schema depends critically on the idioms available to express the schema. We propose a formal conceptual schema representation language that combines different design formalisms, and allows schema manipulation that exposes the strengths of each of these formalisms. We demonstrate how the schema factorization framework can be used to generate relational, object-oriented, and faceted physical schemas, allowing a wider exploration of physical schema alternatives than traditional methodologies. We illustrate the potential practical benefits of schema factorization by showing that simple heuristics can significantly reduce the size of a real-world schema description. We also propose the use of schema polynomials to model and derive alternative representations for complex relationships with constraints.

#### 1. INTRODUCTION

Physical data independence is the property that the physical schema used to store the data is independent of the logical schema used to conceptualize the same data. While text-books advocate physical data independence, most database systems map conceptual structures such as relations directly to stored structures such as tables.

In a seminal paper [17], Tsatalos et al. enable higher degrees of physical data independence by allowing the stored structures to be defined via select-project-join views on the conceptual schema. Physical decisions are decoupled from the conceptual schema, and decisions like physical replica-

Permission to make digital or hard copies of all or part of this work for personal or classroom use is granted without fee provided that copies are not made or distributed for profit or commercial advantage and that copies bear this notice and the full citation on the first page. To copy otherwise, to republish, to post on servers or to redistribute to lists, requires prior specific permission and/or a fee.

EDBT'08, March 25–30, 2008, Nantes, France. Copyright 2008 ACM 978-1-59593-926-5/08/0003 ...\$5.00. tion and nesting can be made without changing the conceptual schema. A wider range of physical representations can be considered in order to improve the database performance for a given workload.

Our viewpoint is similar to that of [17], in that we aim to decouple physical and conceptual data representations. Unlike [17], our focus is on optimizing the conceptual level representation to make the schema as simple as possible. Conceptual complexity is emerging as the new bottleneck as database developers, application developers (using SAP for example), and database administrators struggle to comprehend large, complex schemas.

There are many ways to measure schema simplicity, and we will not restrict ourselves to any one in particular. The general theme of simplicity, though, suggests that more concise representations of the same schema are better.

The conciseness of a schema depends critically on the idioms available to express the schema. As an analogy, consider the class of boolean expressions with conjunction and disjunction. It is well known that there are formulas that are compact in one representation (say disjunctive normal form) but exponentially bigger in another (say conjunctive normal form), and vice versa.

We argue that a similar idiomatic conflict occurs for schema design. Three well-known formalisms for writing schemas are the relational, the object-oriented, and the faceted approaches. Each of these is very good at expressing certain classes of schema, but poor at expressing certain other classes of schema. Object-oriented schemas allow the factorization of common attributes into an inheritance hierarchy. Faceted schemas allow the orthogonal composition of many independent attributes; in an e-commerce application for example, a product may be independently classified by size, by brand, by color, etc.

Traditionally, one has been limited to just one of these design methodologies when creating schemas. Even if part of the schema is compactly represented using that methodology, other parts may not be. Our aim is to define a higher-level conceptual data representation language that allows the schema to be manipulated in ways that expose the strengths of each of these data modeling approaches. If a schema has parts that are compact when expressed according to one approach, then that part of the schema should be expressed using that approach, even if other parts of the schema use a different approach.

Consider for example the database schema of an online bookstore. This schema may be used to store the inventory (i.e. different kinds of books and periodicals), allow for

<sup>\*</sup>Supported by National Science Foundation grants IIS-0121239, IIS-0534389 and National Institute of Health grant 5 U54 CA121852-03.

<sup>&</sup>lt;sup>†</sup>Supported by National Science Foundation grant IIS-0121239 and National Institute of Health grant 5 U54 CA121852-03.

faceted browsing of the inventory by several independent dimensions, e.g. by author, topic, and price, and record information about customers and orders. Designing such a schema currently requires that the architect choose a formalism, e.g. relational, faceted, or XML, design the entire schema using that formalism, and then translate the schema into its physical representation, either manually or with the help of design tools. In our example, it may be most natural to model the inventory sub-schema using the object-oriented paradigm, organize some aspects of the inventory in an orthogonal hierarchy using the faceted model, but retain purely relational representation of customers and orders. The choice of a different formalism for each part of the schema will result in a schema that is easier to understand and is more concise than if a single formalism were chosen to represent the schema in its entirety.

The benefits of conciseness are twofold. First, as argued above, concise schemas tend to be simpler, and easier for users to understand. Second, since physical design usually starts with a conceptual level description, simpler physical designs can be produced. Sometimes these simpler physical designs have better performance than alternative designs.

We propose a formal language for representing schemas, and derive a set of properties that allow one to manipulate schema expressions while preserving the set of representable tuples. We propose that standard design methodologies such as entity-relationship modeling [15], modeling in UML [13, 8], faceted modeling [21] and relational normalization [15], produce outputs in this conceptual framework rather than going directly to a physical relational schema. By doing so, one obtains the following advantages:

- One can explore a variety of physical representations obtained using different equivalent expressions for a schema.
- One can derive a formally unambiguous logical representation that allows transformations that are not straightforward for sets of physical tables, such as attribute factorization and subtraction.
- Different users can orient the schema to their own points of view. One user may impose an inheritance hierarchy (e.g., factoring out the location of manufacture) while another may impose an alternative hierarchy (e.g., factoring out the product-type). These conceptual views are compatible, and can be automatically translated into the chosen physical representation.
- Users can project out parts of the schema that they are not interested in. The remaining portion can be simplified using various equivalences, leading to a description that is much easier to understand than a schema with hundreds of tables and thousands of columns.

 ${\tt Example \ 1.1.} \ \ Consider \ the \ following \ schema \ expression.$ 

$$ABCD + ABG + ACD + AG + BCH \tag{1}$$

When we write ABCD in Expression 1 we mean that tuples with attribute names A, B, C, and D are valid for this schema. When we write  $S_1 + S_2$  we mean that a tuple is valid for either  $S_1$  or  $S_2$ . As written, the schema could be mapped to a collection of five stored tables **ABCD**, **ABG**,

ACD, AG, and BCH. We use bold script to describe physical level structures such as tables, and math script for conceptual level expressions. We could alternatively factorize the schema into the representation

$$A(B+1)(CD+G) + BCH \tag{2}$$

which has fewer syntactic elements than Expression 1. Common occurrences of some attributes have been factored out. The B+1 subexpression allows tuples having either a valid or a null value for attribute B.

Expression 2 does not have a direct relational interpretation, since there is no relational construct to express CD+G. Nevertheless, one can map this expression to a set of tables for storage as follows: Add a new unique identifier column (say I) to represent the link between the A(B+1) subexpression and the (CD+G) subexpression, to yield tables ABI, ICD, IG and BCH, where B can be null in ABI. This transformation is correct only with constraints on the new attribute I. The constraint for I in ABI says that the value of I must appear in exactly one of ICD and IG. There must also be foreign key constraints on I into ABI from both ICD and IG.

An alternative rewriting of Expression 2 is

$$A(B+1)[(CD+1)(G+1) - CDG - 1] + BCH$$
 (3)

The subtractions in Expression 3 are interpreted as constraints stating that (a) C, D, and G cannot all be non-null, and (b) C, D, and G cannot all be null. This expression can be mapped to a physical schema **ABCDG**, **BCH**, where **ABCDG** has various null/not-null constraints on B, C, D, and G.

If one cared only about attributes A, B, and C in this schema, one could project out the other attributes to obtain from 1 the simpler expression ABC + AB + AC + A + BC, which could again be factorized in various ways.

Example 1.2. Yet another factorization of Expression 1 is

$$C(ABD + AD + BH) + ABG + AG \tag{4}$$

This would be a natural factorization in a hierarchical or object-oriented view in which C is the primary dimension of classification and is inherited from a higher-level entity. Unlike traditional object-oriented data modeling that imposes a single hierarchical structure, our approach allows different users with different points of view to "orient" the schema according to the dimensions they are most interested in. In such a case, the measure of simplicity for a user might give added weight to the absence of redundancy for the C attribute in Expression 4, since the user cares more about C than the other attributes.

Example 1.3. As a final example, consider the expression

$$ABC + AB + BC + AC + A + B + C \tag{5}$$

We might rewrite this expression as

$$(A+1)(B+1)(C+1) - 1.$$
 (6)

This expression has the quality of a faceted classification [21]. A tuple can independently have an A, B, and/or C attribute, as long as it has at least one of them. One physical representation of this schema would be a single table ABC

with constraints allowing any combination of null/not-null values except all three being null. Another physical representation, using a transformation similar to one used in Example 1.1, would use three tables AI, BI, and CI with no attributes allowed to be null. This second physical representation is "faceted" in the sense that it allows the storage of A, B and C to happen independently.

Our choice of polynomial-like notation, with addition, multiplication, and subtraction is deliberate. As we shall demonstrate formally, addition and multiplication satisfy the familiar commutativity and distributivity laws (although subtraction does not satisfy all such laws), and all transformations described above are valid for schema manipulation.

Our schema manipulation allows the use of nulls<sup>1</sup> as a legitimate design construct when it simplifies the schema, as in Examples 1.1 and 1.3. Current design methodologies sometimes frown on the use of nulls, stating that they should be avoided or used only as a last resort. A dogmatic prohibition of nulls can be counterproductive, and a judicious use of nulls can lead to better conceptual and physical schemas. Our methods allow for a disciplined use of nulls in order to improve some quantitative measure of schema simplicity.

Data redundancy is a well-studied problem in the domain of relational database systems. A number of normal forms have been developed to address data redundancy and various kinds of anomalies. Normalization can be incorporated into our framework; see Section 2.2. Our work is complementary to traditional normalization in that we try to minimize the size of the conceptual-level schema representation, rather than minimizing data redundancy.

In schema factorization we generate a variety of possible equivalent expressions that make the schema concise or orient the schema to the point of view of the user. Another application of schema polynomials is the representation of complex relationships in the presence of constraints. Given entities and their inheritance hierarchy as input, relationship factorization generates a variety of possible equivalent expressions that take constraints into account, and orient the relationships to the user's point of view.

The rest of this paper is organized as follows. We formally define the proposed schema description language in Section 2, and describe a class of rewrite rules that allow automatic generation of relational, object-oriented, and faceted physical representations in Section 3. The complexity of finding minimal schema representations is discussed in Section 4, followed by experimental results demonstrating the potential of schema factorization in Section 5. We develop an application of schema polynomials to relationships and constraints in Section 6. Related work is outlined in Section 7. We discuss future work and conclude in Section 8. We omit detailed proofs of most lemmas, and refer the reader to [16] for complete results.

## 2. SCHEMA EXPRESSIONS

The basic notion in describing schemas is the *attribute*. We shall assume that two instances of the same attribute name denote the same concept. Thus we avoid generic attribute labels like "name", and prefer specific labels like

"person-name" or "company-name". We assume without further comment that attributes have data types from some type language, and that data values in the database have the correct types with respect to the attribute's data types. We will use the symbols A, B, C, etc. to denote attributes.

# 2.1 Tuple Descriptors and Tuples

DEFINITION 2.1. A tuple-descriptor T is defined recursively using the following context free grammar:

$$T ::= 0 \mid 1 \mid A \mid B \mid C \mid \dots \mid TT \mid T + T \mid T - T$$

We will describe the concatenation TT as multiplication.  $A, B, C, \ldots$  are the attribute names, 1 is a special symbol denoting an empty product (i.e., the empty set of attributes), and 0 is a special symbol denoting an empty sum.

A tuple-descriptor is a schema-level constraint that describes the set of valid tuples in the database. This idea is formalized below.

DEFINITION 2.2. A tuple is a set of (attribute, value) pairs  $(a_i, v_i)$ , with no attribute name  $a_i$  appearing more than once. The empty tuple  $\epsilon$  (with no attributes) is permitted. A tuple t matches a tuple-descriptor T if and only if:

- 1. T = 1 and  $t = \epsilon$ .
- 2. T is a single attribute, and t contains a single pair (T,v) for some value v.
- 3.  $T = T_1T_2$  and there exist  $t_1$  and  $t_2$  such that  $t_1 \cup t_2 = t$ ,  $t_1$  matches  $T_1$ , and  $t_2$  matches  $T_2$ .
- 4.  $T = T_1 + T_2$ , and t matches either  $T_1$  or  $T_2$ .
- 5.  $T = T_1 T_2$ , t matches  $T_1$ , and t does not match  $T_2$ .

Note that no tuples match the tuple-descriptor 0.

DEFINITION 2.3. If S is a set of tuples, we say S matches a tuple descriptor T if every tuple in S matches T. We denote by S(T) the set of all tuples that match T.

Definition 2.1 provides the syntax for tuple descriptors. The semantics of a tuple-descriptor T is the collection of tuples  $\mathcal{S}(T)$  that match T according to Definition 2.2. We write  $T_1 = T_2$  if  $T_1$  and  $T_2$  admit exactly the same tuples, even if  $T_1$  and  $T_2$  are not syntactically identical. Based on Definition 2.2, we identify the following properties of tuple-descriptors.

Lemma 2.1. Given tuple-descriptors  $T_1$  and  $T_2$ 

- $T_1 T_2 = 0$  if and only if  $S(T_1) \subseteq S(T_2)$ .
- $T_1 T_2 = T_1$  if and only if  $S(T_1) \cap S(T_2) = \emptyset$ .

Lemma 2.2. Addition and multiplication on tuple-descriptors are commutative and associative. Addition and subtraction are idempotent, i.e.,  $(T_1 - T_2) - T_2 = T_1 - T_2$ . Multiplication of attributes is idempotent. 1 is a multiplicative identity, 0 is an additive identity and a right-identity for subtraction, 0T = T0 = 0 for all T, and multiplication distributes over addition.

<sup>&</sup>lt;sup>1</sup>Nulls have been used with a variety of interpretations. For us, null means "not applicable". Very different designs would apply if one was to interpret null as "value at present unknown" [14] or "no information" [5].

The idempotence of addition means that it does not matter how many times a particular combination of attributes appears in a sum; what matters is just whether the combination appears at all. The idempotence of multiplication means that repeated instances of an attribute in a product term of a tuple-descriptor are not significant. In other words, saying twice that a tuple has an attribute is the same as saying it once. Note that multiplication of tuple-descriptors is not idempotent:  $(A+BC)(A+BC)=A+BC+ABC \neq A+BC$ . Subtraction is not associative with addition, since  $A+(A-A)=A\neq (A+A)-A=0$ . However, we can get a limited form of associativity according to the following lemma.

LEMMA 2.3. Let  $T_1$ ,  $T_2$ , and  $T_3$  be tuple-descriptors.  $T_1+(T_2-T_3)=(T_1+T_2)-T_3$  if and only if  $T_3-T_1=T_3$ .  $\square$ 

Multiplication does not distribute over subtraction, since, for example,  $B(AB - A) = AB \neq (AB - AB) = 0$ .

DEFINITION 2.4. A tuple-descriptor is in additive normal form if it has no subtractions, and consists of a sum of products of attributes: In each product, no attribute is mentioned more than once, and there are no repeated product terms.  $\Box$ 

Lemma 2.4. Every tuple-descriptor has an equivalent tupledescriptor in additive normal form. The additive normal form representation is unique up to the order of terms in sums and products.

Proof sketch. For expressions without subtractions, the transformation is standard. Subtractions can be eliminated inductively from inner subexpressions outwards. Given  $T_1 - T_2$  where neither  $T_1$  nor  $T_2$  contain subtractions, construct additive normal form expressions  $T_1'$  and  $T_2'$  equivalent to  $T_1$  and  $T_2$  respectively. Eliminate from  $T_1'$  any product terms appearing in  $T_2'$ . The result is an additive normal form representation of  $T_1 - T_2$ .

DEFINITION 2.5. Given tuple-descriptors  $T_1$  and  $T_2$ , we say that  $T_1$  subsumes  $T_2$  if, for every tuple t such that t matches  $T_2$ , t also matches  $T_1$ .

LEMMA 2.5. A tuple-descriptor  $T_1$  subsumes a tuple-descriptor  $T_2$  if and only if, in the additive normal forms  $T'_1$  and  $T'_2$  of  $T_1$  and  $T_2$  respectively, every product term appearing in  $T'_2$  also appears in  $T'_1$ .

DEFINITION 2.6. Given tuple-descriptors  $T_1$  and  $T_2$ , we define  $T_1 \cap T_2$  to mean the set of tuples t that match both  $T_1$  and  $T_2$ .

LEMMA 2.6. For any pair of tuple-descriptors  $T_1$  and  $T_2$ , there exists a tuple-descriptor T equivalent to  $T_1 \cap T_2$ . T may be constructed by taking the additive normal forms of  $T_1$  and  $T_2$  and retaining only product terms that appear in both. If there are no common product terms,  $T_1 \cap T_2 = 0$ .  $\square$ 

As a result of Lemmas 2.5 and 2.6, it is possible to syntactically determine the subsumption and intersection relationships between tuple-descriptors.

When a user is interested in only a subset of attributes, the schema could be projected onto just that subset. For expressions without subtraction, there is a simple transformation: replace all instances of unwanted attributes by 1. This transformation is not valid for expressions with subtraction, so an equivalent subtraction-free tuple-descriptor (such as its additive normal form) should be derived before projecting out attributes.

We remark that we were tempted to include division in our formalism to represent overriding. One might write  $A(B+C+A^{-1}D)$  to represent the overriding of attribute A by D in a subclass of the class defining attribute A. However, adding division would make multiplication non-associative, since  $(AA)A^{-1} = 1 \neq A(AA^{-1}) = A$ . In future work, we plan to examine syntactic restrictions on tuple-descriptors that might avoid such problems.

#### 2.2 Relationship to Other Schema Design Formalisms

Our formalism bases its semantics on the set of tuples that a tuple-descriptor permits. But where does the "correct" set of tuples for an application come from? This is an important question, because a poor choice of tuple types can lead to substantial data redundancy and insertion/deletion/update anomalies.

We propose to take as input to our conceptual framework, the output of a conventional design tool. Instead of generating relations, textbook ER-diagram-to-table transformations can be recast as transformations from ER-diagrams to tuple-descriptors. (Some ER-diagram elements such as cardinality constraints are not representable as tuple-descriptors, and would need to be re-examined once a physical design is chosen.) Similarly, instead of generating tables directly, a relational normalization algorithm could generate a tuple-descriptor. For example, if the Boyce-Codd normal form (BCNF) of a schema was  $\{ABC, CDE, EF\}$ , then we would take the expression ABC+CDE+EF as the corresponding tuple-descriptor.

Two different normalizations of the same initial set of attributes may lead to nonequivalent tuple-descriptors. Consider the simple schema ABC with functional dependencies  $A \to B$  and  $A \to C$ .  $\{ABC\}$  is in BCNF, as is the schema  $\{AB,AC\}$ . But ABC and AB+AC are not equivalent tuple-descriptors.  $\{ABC\}$  is the superior normalization because  $\{AB,AC\}$  needs additional foreign key constraints to embody the same information. If B and C are permitted to be null, but A was not, then we would map  $\{ABC\}$  to A(B+1)(C+1) instead.

#### 3. PHYSICAL REPRESENTATIONS

Given a schema expression, we describe a class of rewrite rules that allows the automatic generation of physical representations. Multiple rewrite rules may be valid for a single expression, leading to multiple options for the physical representation. We assume that a physical column must be non-null, unless nulls are explicitly allowed via a constraint. In some of the rewrite rules, a new "identifier attribute" is added to the schema. A constraint stating that this attribute is unique should be attached to every physical structure in which it appears. We distinguish between subexpressions T that are part of the original expression, and new identifier attributes I that are introduced during the rewrite process.

While we have not precisely defined the class of constraints

<sup>&</sup>lt;sup>2</sup>There is no notion of a "relation name" for tuples. Any semantic information that might be embedded in a table name in a relational database (such as calling a table "part-time-employees") has to be provided instead via attribute names and values.

that are allowed, all of the constraints mentioned in the rewrite rules are easily expressed in conventional relational constraint formalisms. Some of the rewrite rules place constraints on the representations of subexpressions. Since these subexpressions may themselves be further decomposed, such constraints may need to be expressed as constraints on views over the decomposed representations.

## 3.1 Relational Physical Representation

For the relational rewrite rules, we assume that the physical representation language provides the table as the abstract storage type. There are several data structures that could be used to represent a table, but the choice of data structure is orthogonal to the choice of which tables to build.

Rewrite Rule 3.1. Given an expression equal to 0, generate the empty physical representation.  $\Box$ 

Rewrite Rule 3.1 handles cases where a recursive application of other rules requires a representation for an expression like 1-1.

REWRITE RULE 3.2.

- (a) Given an expression of the form  $A_1 
  ldots A_n(B_1+1) 
  ldots (B_m+1)$ , construct a table with n+m columns matching the attributes  $A_1, \dots, A_n, B_1, \dots, B_m$ , and a constraint that allows each of  $B_1, \dots, B_m$  to be null.
- (b) Given an expression of the form  $IA_1 ... A_n(B_1+1)...$   $(B_m+1)$ , construct a table with n+m+1 columns matching the attributes  $I, A_1, ..., A_n, B_1, ..., B_m$ , and a constraint that allows each of  $B_1, ..., B_m$  to be null.

REWRITE RULE 3.3.

- (a) Given an expression  $T_1 + T_2$ , construct the union of the physical representations  $R_1$  and  $R_2$  of  $T_1$  and  $T_2$  respectively.
- (b) Given an expression I(T<sub>1</sub>+T<sub>2</sub>), where I is an identifier attribute, construct the union of the physical representations R<sub>1</sub> and R<sub>2</sub> of IT<sub>1</sub> and IT<sub>2</sub> respectively, and add a constraint requiring that the values of I in R<sub>1</sub> and R<sub>2</sub> are disjoint. □

Note that in Rewrite Rule 3.3, when  $T_1 \cap T_2$  is non-empty, we have some flexibility about whether a tuple matching  $T_1 \cap T_2$  is stored in  $R_1$ ,  $R_2$ , or both.

Example 3.1. Consider the expression

ABCDE + ABCE + ABDE + ABE + AE + BE + E

which we might choose to factorize as E(A+1)(B+1) + EAB(C+1)(D+1). Using Rewrite Rules 3.3 and 3.2, we obtain the schema **EAB**, **EABCD** with constraints: (a) Each of A and B may be null in **EAB**; (b) Each of C and D may be null in **EABCD**; (c) Every non-null EAB triple in **EAB** must appear in **EABCD** and vice versa.

Rewrite Rule 3.4.

(a) Given an expression of the form T<sub>1</sub> - T<sub>2</sub>, let T'<sub>2</sub> be the additive normal form of T<sub>2</sub>. Construct the physical representation of T<sub>1</sub>, and add a constraint that disallows each of the combinations of null/non-null values described by the product terms of T'<sub>2</sub>. (b) Given an expression of the form  $I(T_1 - T_2)$ , let  $T'_2$  be the additive normal form of  $IT_2$ . Construct the physical representation of  $IT_1$ , and add a constraint that disallows each of the combinations of null/non-null values described by the product terms of  $T'_2$ .

Example 3.2. Consider the factorized expression A(B+1)(C+1) - AC. Using Rewrite Rules 3.4 and 3.2, we would generate a physical schema **ABC** in which B and C are allowed to be null, and if B is null, C must be null.  $\square$ 

REWRITE RULE 3.5. Given an expression T without any identifier attributes, let I be a new identifier attribute, and recursively construct the physical representation of IT.  $\square$ 

REWRITE RULE 3.6. Given an expression of the form  $IT_1T_2$ , where the sets of attributes that appear in  $T_1$  and  $T_2$  are disjoint, recursively construct physical representations  $R_1$  and  $R_2$  for  $IT_1$  and  $IT_2$  respectively. Add an integrity constraint stating that any tuple in  $R_1$  must have exactly one tuple in  $R_2$  matching on the I column, and vice-versa.  $\square$ 

REWRITE RULE 3.7. Given an expression of the form  $I(T_1+1)T_2$ , where the sets of attributes that appear in  $T_1$  and  $T_2$  are disjoint, recursively construct physical representations  $R_1$  and  $R_2$  for  $IT_1$  and  $IT_2$  respectively. Add an integrity constraint stating that any tuple in  $R_1$  must have exactly one tuple in  $R_2$  matching on the I column.

REWRITE RULE 3.8. Given an expression of the form  $I((T_1+1)T_2-1)$ , where the sets of attributes that appear in  $T_1$  and  $T_2$  are disjoint, and where  $T_2$  subsumes 1, recursively construct physical representations for  $IT_1$  and  $I(T_2-1)$  respectively. (No constraints are added.)

Example 3.3. Consider again the expression of Example 3.1 which we might choose to factorize instead as E(A+1)(B+1)+EAB[(C+1)(D+1)-1]. Using Rewrite Rules 3.3, 3.2, 3.5, 3.6, 3.8, and 3.1, we would obtain the schema **EAB**, **EABI**, **IC**, **ID** with the following constraints: (a) Each of A and B may be null in **EAB**; (b) Every I value in **EABI** must appear in at least one of **IC** and **ID**; (c) Every I value in **IC** must appear in **EABI**; (d) Every I value in **ID** must appear in **EABI**; (e) Column I is unique in each table containing I.

Comparing Examples 3.1 and 3.3, we see two quite different physical representations for the same initial expression. While the factorization of Example 3.1 was more concise, and the physical representation required fewer tables, the generated physical representation contains some data redundancy: EAB triples are stored twice. This redundancy could improve performance (some queries are faster because one table can be consulted rather than two) or worsen performance (updates need to modify two copies), and the net benefit depends on the workload. Note that we are not concerned with other typical pitfalls of redundancy, such as inconsistent updates. Insertions/deletions would be performed on the conceptual schema and automatically translated into modifications to the data in the physical schema. As long as the transformations are correct, inconsistent copies cannot arise.

LEMMA 3.1. The collection of rewrite rules above is correct, in the sense that a tuple set S matches a tuple-descriptor

if and only if S, extended with unique values of identifier attributes, can be faithfully represented in the generated set of tables with constraints.

Proof sketch. The proof is by induction on the structure of the tuple descriptor. We show the inductive step for Rewrite Rule 3.6. The other cases are either straightforward, or similar to this step. Because  $T_1$  and  $T_2$  have disjoint attributes, we can partition each tuple  $t \in S$  into parts  $t_1$  and  $t_2$  such that  $t_i$  mentions only the attributes in  $IT_i$ ,  $i \in \{1, 2\}$ , and  $t = t_1 \cup t_2$ . Let  $S_1$  be the set of tuple parts  $t_1$ , and similarly for  $S_2$ . By the induction hypothesis,  $R_1$  faithfully represents  $S_1$  and  $S_2$  faithfully represents  $S_2$ . S can be reconstructed as the join of  $S_1$  and  $S_2$  on  $S_1$  which is lossless because  $S_2$  is a key attribute. The constraints between  $S_1$  and  $S_2$  prevent the possibility of a dangling tuple, e.g., an  $S_1$  tuple without a matching  $S_2$  tuple.

Lemma 3.2. The collection of rewrite rules above, in conjunction with the transformation to additive normal form, is complete, in the sense that every tuple-descriptor can be rewritten into a corresponding relational representation. Proof sketch. The rewrite rules recognize certain outermost operators, and decompose the problem into smaller subproblems. If no rewrite rule applies to a given expression, then the transformation to additive normal form results in an expression that can be handled by Rewrite Rules 3.2 and 3.3.

## 3.2 Object-Oriented Physical Representation

In an object-oriented system, the basic abstraction is the class. For each attribute A in the system, a special class has\_A is defined with a single attribute A. A class  $C_1$  can inherit from another class  $C_2$ , in which case every attribute defined for  $C_2$  is also valid for  $C_1$ . The inheritance relation between classes must be acyclic, and the special has\_A classes do not inherit from other classes. A class C admits a tuple t as an instance if and only if t and t have exactly the same set of attributes. A class can be declared as t wirtual meaning that it is not permitted to have instances.

Definition 3.1. Let T be a tuple-descriptor. We say T is simple if it can be generated by the following context-free grammar.

A simple tuple-descriptor is one that has no subtraction, and in which every left-multiplier is a single attribute. Since the additive normal form is simple, every tuple-descriptor has at least one equivalent simple representation.

A simple tuple-descriptor can be rewritten into an object-oriented physical representation using the following rewrite rules. During rewriting, we keep track of a "parent set" P that links a subclass to its containing superclass(es). The initial parent set of the complete expression is empty. We assume that all classes are virtual unless explicitly marked as "nonvirtual" by one of the rewrite rules.

Rewrite Rule 3.9. Given the expression 1, and a parent set P, mark each class in the parent set as nonvirtual.

REWRITE RULE 3.10. Given a tuple-descriptor T of the form  $A_1, \ldots, A_n$ , and a parent set P, create a new class C. C inherits from each class in P. C also inherits from each of the classes  $has\_A_1, \ldots, has\_A_n$ . Mark C as non-virtual.

REWRITE RULE 3.11. Given a tuple-descriptor T of the form  $A_1, \ldots, A_n T_1$ , and a parent set P, create a new class C. C inherits from each class in P. C also inherits from each of the classes  $has\_A_1, \ldots, has\_A_n$ . The physical representation of  $T_1$  is recursively constructed with parent set  $\{C\}$ .  $\square$ 

REWRITE RULE 3.12. Given an expression T of the form  $T_1 + T_2$ , and a parent set P, recursively construct physical representations of each  $T_1$  and  $T_2$ , both with parent set P.

REWRITE RULE 3.13. Given an expression T of the form  $S_1T_1+S_2T_2+S_1S_2T_3$ , where  $S_1$  and  $S_2$  are products of single attributes, and a parent set P, proceed as follows. Construct classes  $C_1$  and  $C_2$ , both of which inherit from all classes in P. Construct a class  $C_3$  that inherits from both  $C_1$  and  $C_2$ . For each i, if attribute  $A_i$  appears in  $S_1$ , then  $C_1$  inherits from has  $A_i$ , and if attribute  $A_i$  appears in  $S_2$ , then  $C_2$  inherits from has  $A_i$ . Recursively construct the physical representation of  $T_1$  with parent set  $\{C_1\}$ . Recursively construct the physical representation of  $T_3$  with parent set  $\{C_3\}$ .

Rewrite Rule 3.13 identifies one kind of multiple inheritance. There are many other patterns that could be detected as multiple inheritance, and corresponding rewrite rules could be derived if such patterns were common.

Example 3.4. Consider once more the expression of Example 3.1 which we now factorize as the simple expression

$$E[1 + A + B + AB(1 + C + D + CD)]$$

Using Rewrite Rules 3.11, 3.9, 3.10 and 3.13, we would obtain the double-diamond schema shown in Figure 1, with all classes  $C_i$  nonvirtual.

Lemma 3.3. The collection of rewrite rules above is correct, in the sense that a tuple t matches a tuple-descriptor if and only if t can be represented as a member of a nonvirtual class in the generated physical schema.

Lemma 3.4. The collection of Rewrite Rules 3.9, 3.10, 3.11, and 3.12 is complete, in the sense that every tuple-descriptor can be rewritten into a corresponding relational representation.

Proof sketch. The rewrite rules recognize certain outermost operators, and decompose the problem into smaller subproblems. Each possible outer operator has a matching rewrite rule that applies.  $\Box$ 

 $<sup>^3{\</sup>rm The~point}$  of these has \_A classes is to ensure that attributes with the same name inherited on different paths are the same attribute.

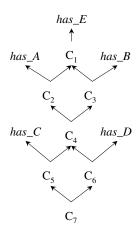


Figure 1: Object-oriented schema with multiple inheritance

## 3.3 Faceted Physical Representation

The faceted data model represents objects in the domain of discourse as collections of clearly defined, mutually exclusive, and collectively exhaustive aspects, properties or characteristics [21].

DEFINITION 3.2. Let T be a tuple-descriptor. We say T is purely faceted if (a) it can be generated by the following context-free grammar:

and (b) in every subexpression of the form  $T_1T_2$  in T, the attributes appearing in  $T_1$  are disjoint from the attributes appearing in  $T_2$ .

A purely faceted tuple-descriptor contains no subtraction or addition (besides right-addition with 1). A facet is defined by a product of attributes, S in Definition 3.2. Each facet is optional and may appear in combination with any other facet. Because of the disjointness requirement, each facet F splits the universe of discourse into two mutually exclusive, collectively exhaustive sets of entities: those that have F and those that do not. While some tuple-descriptors, such as A+B, cannot be written in a purely faceted form, it is relatively straightforward to show the following lemma.

LEMMA 3.5. Every tuple-descriptor is equivalent to a tuple-descriptor of the form  $T_1 - T_2$  where  $T_1$  is purely faceted.  $\square$ 

As an example of Lemma 3.5, A+B would be expressed as (A+1)(B+1)-(AB+1). Based on Lemma 3.5, one could rewrite expressions that are "close" to being faceted (i.e., the orthogonal composition of disjoint facets) as a purely faceted schema with the subtraction interpreted as a constraint on the allowed combinations of facets. Rewrite rules for an underlying faceted physical representation are analogous to Rewrite rules 3.2 and 3.4 for relational schemas.

For an example of a faceted re-writing consider again Example 1.3, and its faceted factorization (A+1)(B+1)(C+1)-1. We first apply Rewrite rule 3.4, that instructs us to construct a physical representation of (A+1)(B+1)(C+1), and then add a constraint that disallows A, B, and C to all be null. We construct the physical representation of

(A+1)(B+1)(C+1) as per Rewrite rule 3.2, by creating a table with 3 columns, one for each attribute, and allowing each of A, B, and C to be null.

An alternative rewriting can use Rewrite Rules 3.5 and 3.8 to obtain three tables IA, IB, IC.

## 4. FACTORIZATION COMPLEXITY

Our formalism has some syntactic similarities to digital circuit design. However, some of the basic equivalence transformations of boolean circuit expressions are different from transformations in our algebra. For example, while in a digital circuit X+Y+XY can be equivalently rewritten as X+Y, this equivalence does not hold for schema factorization. Nevertheless, some techniques demonstrated in this paper (eg., Rewrite Rule 3.13), are similar in spirit to digital circuit optimization. Minimization of boolean expressions is NP-hard, with the exact complexity depending on the representation of the expression[20]. While schema factorization does not directly reduce to digital circuit optimization, we still expect the problem of finding the shortest expression for a schema to be difficult (likely exponential) in the general case.

Schema factorization also bears some similarities to algebraic polynomial factorization, with the difference that term constants and exponents are 0 or 1, due to idempotence of addition and of multiplication of attributes. Similarly to boolean and algebraic polynomial expressions, schema polynomials can be represented with a kernel cube matrix (KCM) [12]. Minimizing a polynomial expression represented by a KCM is equivalent to finding a maximum valued covering of the KCM, and is analogous to the minimum weighed rectangular covering problem described in [9], which is NP-hard.

#### 5. FACTORIZATION POTENTIAL

In this section, we try to quantify the potential conciseness benefits of schema factorization. A complete design of a large real-world schema is beyond the scope of this paper. Nevertheless, we can assess the potential for reducing the schema complexity by taking an existing large schema, and measuring the decrease in schema redundancy obtained by applying some simple factorization heuristics. The schema we shall use is the data dictionary (i.e., catalog) of the Oracle 9i commercial database system [2]. We start with the additive normal form of the tables in the schema.

We use the number of attributes needed to write down the schema as our rough measure of schema complexity. This measure is both simple and independent of the physical representation of the resulting expression. The heuristics we employ do not change the number of addition operators, and do not increase the number of multiplications, so a reduction in the number of attributes represents a real reduction in the total size of the expression.

HEURISTIC 5.1. Factor out all common attributes from two or more expressions in a sum, starting with expressions sharing the most common attributes.  $\Box$ 

HEURISTIC 5.2. Factor out a single attribute from two or more expressions in a sum, starting with attributes appearing in the greatest number of expressions.  $\Box$ 

		Columns		Column Redundancy		
Schema	Tables	Total	Distinct	Average	Max	
TAB	17	301	114	2.64	15	
MVIEW	21	176	127	1.39	11	
LOGMNR	37	313	140	2.24	29	
REPCAT	43	324	187	1.73	20	
$\mathbf{ALL}$	446	3601	1621	2.22	148	

Figure 2: Schema statistics

	Average Redundancy			Max Redundancy			
Schema	Heur. 1	Heur. 2	Heur. 3	Heur. 1	Heur. 2	Heur. 3	
TAB	1.82	1.51	1.82	8	4	5	
MVIEW	1.17	1.21	1.20	6	3	3	
LOGMNR	1.59	1.35	1.39	12	6	6	
REPCAT	1.43	1.32	1.32	10	5	5	
$\mathbf{ALL}$	1.63	1.50	1.54	59	9	24	

Figure 3: Effect of heuristics on column redundancy

HEURISTIC 5.3. Combine Heuristics 5.1 and 5.2: at each step, estimate which heuristic will produce a more compact expression at the next step, and choose that heuristic.  $\Box$ 

In Heuristic 5.3 we break ties in favor of Heuristic 5.2; this choice produced more compact results overall.

Example 5.1. Consider again the expression

$$ABCDE + ABCE + ABDE + ABE + AE + BE + E$$

of Example 3.1. This expression contains 5 unique attribute names, but it takes 21 occurrences of these attributes to write down the expression. Heuristic 5.1 transforms this expression into ABCE(D+1) + ABE(D+1) + E(A+B+1), bringing complexity measure down to 12. Heuristic 5.2 generates E(A(B(C(D+1)+D+1)+1)+B+1). It now takes 7 attributes to write down the schema expression, a significant improvement. Heuristic 5.3 happens to produce the same expression as Heuristic 5.2 for this example.  $\Box$ 

We applied our heuristics to the schema as a whole (we refer to this as schema ALL), as well as to several sub-schemas, to highlight that different sections of the schema exhibit different degrees of redundancy, and can benefit from the use of our heuristics to different extent. We chose 4 sub-schemas of the Oracle data dictionary schema for our experiments: TAB (table management); MVIEW (materialized view management); LOGMNR (operation of the Oracle LogMiner utility); and REPCAT (replication).

We identified members of the sub-schemas based solely on table names. For example, tables that contain TAB in their name were included into the TAB sub-schema. Properties of the schema and its sub-schemas are summarized in Figure 2. Average redundancy is the total number of columns, divided by the number of distinct columns. For a non-redundant schema, this measure is 1. Max redundancy lists the number of times the most frequently used column appeared in the schema expression.

We summarize the result of applying heuristics to our schemas in Figure 3. Using any of the simple heuristics leads to a significant reduction in the average column redundancy. More sophisticated heuristics, such as those developed in [9, 12], may be used in addition to the heuristics described in this section.

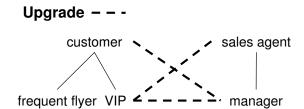


Figure 4: Ticket upgrade relationship

Our heuristics act on existing schema expressions. Such processing is *retroactive* and cannot be expected to yield schemas as compact as those designed compactly from the start. However, the fact that we achieve significant improvement even in this manner highlights the potential of schema factorization to produce compact schemas.

#### 6. RELATIONSHIPS AND CONSTRAINTS

We now describe another application of schema polynomials – representing relationships with constraints. Relationship factorization utilizes a similar formalism as that described in the previous sections, but additionally accounts for an inheritance hierarchy over the entities. Relationship factorization can be applied as a second step over a factorized schema, or it can be used independently over an existing hierarchy.

Consider for example a schema that models the operations of an airline, and stores information about customers, sales agents, and upgrades. Figure 4 graphically represents this schema; class inheritance is denoted by solid lines, and relationships by dashed lines. In our example, certain customers have VIP status, which gives them preference for seat upgrades. Customers may participate in a frequent flyer program, making them eligible for air fare discounts. Customers purchase airplane tickets from sales agents, some of whom are managers. Any agent, manager or not, may offer an upgrade to a VIP customer free of charge. Managers may also use their discretion to upgrade non-VIP customers.

We propose to use schema polynomials to represent entities and relationships for such schemas. We use similar

notation as in schema factorization, but shift gears in terms of semantics, and take a class, rather than an attribute, as the basic building block for modeling relationships. We use the symbols A, B, C, etc. to denote classes in the remainder of this section. These symbols are simply class labels, and do not describe internal class structure (e.g. class attributes or inheritance). However, we assume that the complete class hierarchy is provided and can be used to reason about the schema. The class hierarchy allows multiple inheritance and is acyclic.

## **6.1 Class Descriptors**

DEFINITION 6.1. A class-descriptor T is defined recursively using the following context free grammar:

$$T ::= 1 | A | B | C | \dots | TT | T + T | T - T$$

The class-descriptor has set-based semantics. Concatenation is interpreted as set intersection<sup>4</sup>, while addition and subtraction correspond to set union and difference, respectively. An approach to modeling inheritance with set expression has been described in [11]. We assume that there exists a single root for the class hierarchy, and denote this root class (i.e. the set of all objects) as 1. The special symbol 0 denotes the empty class. Addition, subtraction, and multiplication have the same properties as for tuple-descriptors in Section 2: addition and multiplication are commutative and associative; addition and subtraction are idempotent. 1 is a multiplicative identity, 0 is an additive identity and a right-identity for subtraction.

We assume that class membership respects the class hierarchy. Given classes T and S such that T is a subclass of S, an instance t of T is also an instance of S.

DEFINITION 6.2. An instance t matches a class-descriptor T if and only if:

- 1. T = 1.
- 2. T is a single class and t is an instance of that class.
- 3.  $T = T_1T_2$  and t is an instance of both  $T_1$  and  $T_2$ .
- 4.  $T = T_1 + T_2$ , and t is an instance of either  $T_1$  or  $T_2$ .
- 5.  $T = T_1 T_2$ , t is an instance of  $T_1$  but not of  $T_2$ .

In the airline example, we may denote the class of customers as C and the VIP customers sub-class as V; then instances of C who are not VIP are denoted as C-V. If L denotes frequent flyers, then the expression VL stands for the set of customers who are both VIP and frequent flyers, while V+L denotes customers who are either VIP or frequent flyers.

We write  $T_1 = T_2$  if the class-descriptors  $T_1$  and  $T_2$  always admit exactly the same instances, even if  $T_1$  and  $T_2$  are not syntactically identical. In other words,  $T_1$  and  $T_2$  are equivalent set expressions.

DEFINITION 6.3. A class-descriptor  $T_1$  subsumes another class-descriptor  $T_2$  if every instance that matches  $T_2$  also matches  $T_1$ . We denote this by  $T_2 \subseteq T_1$ .

To determine whether a class-descriptor is subsumed by another, one can use standard subset inclusion reasoning from set algebra. Note that in presence of a class hierarchy  $T \subseteq S$  if T is a sub-class of S. We assume that the class hierarchy is acyclic. Complexity of subsumption among arbitrary set expressions has been considered in the Set Constraints literature, and has been shown to be NP-complete if constants are allowed by the language [4].

DEFINITION 6.4. A class-descriptor is in union-normal form if it consists of a sum of subtractions of class-descriptors, where all multiplications are of basic class terms.

Example 6.1. Consider the following class descriptor:

$$T = A(BC + (B - D)) + (ABC - D)$$
 (7)

T is not in union-normal form: A(BC + (B - D)) contains a nested multiplication and is equivalently re-written as ABC + (AB - D). The full expression for T in union-normal form is then:

$$T = ABC + (AB - D) + (ABC - D)$$
(8)

Definition 6.5. A class-descriptor T is in minimal union-normal form if it is in union-normal form and if no pair-wise subsumption holds among class-descriptors in T.

LEMMA 6.1. Every class-descriptor T has an equivalent class-descriptor in minimal union-normal form. Proof(sketch): Transform the original class-descriptor into union-normal form by pushing nested multiplications out-

1. 
$$A(B+C) = AB + AC$$

side, using the following transformations<sup>5</sup>:

2. 
$$A(B-C) = AB - C$$

Remove subsumed additive terms using subset inclusion reasoning in conjunction with the class hierarchy. The resulting descriptor is in minimal union-normal form.  $\Box$ 

The union-normal form of expression in Example 6.1 is redundant, because  $(ABC - D) \subseteq (AB - D)$ . The minimal union-normal form of T is then:

$$T = ABC + (AB - D) \tag{9}$$

DEFINITION 6.6. Given class-descriptors  $T_1$  and  $T_2$ , the least common subsumer is the class-descriptor  $lcs(T_1, T_2) = T_1 + T_2$ .

Transforming the lcs to minimal union-normal form may yield a more compact representation compared to the original expression. For example,  $lcs(T_1, T_2) = T_2$  if  $T_1 \subseteq T_2$ .

We now explore how class-descriptors may be used to concisely represent relationships with constraints.

## **6.2** Relationship Descriptors

DEFINITION 6.7. An n-ary relationship is described by a relationship-descriptor R, generated using the following grammar (T refers to a class-descriptor in Definition 6.1):

<sup>&</sup>lt;sup>4</sup>Note that semantics of multiplication is different compared to previous sections.

<sup>&</sup>lt;sup>5</sup>Recall that we are using set semantics to represent inheritance. The correctness of these transformations is easy to verify using Venn diagrams.

$$R ::= (T, \ldots, T) \mid R + R \mid R - R \mid RR$$

For an n-ary relationship the vector of class-descriptors  $(T, \ldots, T)$  has exactly n elements. In all productions that combine relationship vectors, the vectors must agree in arity and produce a vector of that same arity.

We refer to addition, subtraction, and multiplication in the context of relationship-descriptors as *vector addition*, *vector subtraction*, and *vector multiplication*, respectively, in order to distinguish these operations from their counterparts over class descriptors.

DEFINITION 6.8. A relationship instance is a vector of class instances  $(t_1, t_2, \ldots t_n)$ . A relationship instance r matches a relationship descriptor R if and only if:

- 1.  $R = (T_1, ..., T_n), r = (t_1, ..., t_n), and each class instance <math>t_i$  matches the respective class descriptor  $T_i$ .
- 2.  $R = R_1 + R_2$  and r matches  $R_1$  or r matches  $R_2$ .
- 3.  $R = R_1R_2$  and r matches  $R_1$  and r matches  $R_2$ .
- 4.  $R = R_1 R_2$  and r matches  $R_1$  but not  $R_2$ .

We write  $R_1 = R_2$  if the relationship-descriptors  $R_1$  and  $R_2$  admit exactly the same relationship instances, even if  $R_1$  and  $R_2$  are not syntactically identical.

LEMMA 6.2. A relationship instance matches the descriptor  $(T_1, \ldots, T_n)(S_1, \ldots, S_n)$  if and only if it matches the descriptor  $(T_1S_1, \ldots, T_nS_n)$ .

DEFINITION 6.9. A relationship-descriptor  $R_1$  subsumes another relationship descriptor  $R_2$  if every relationship instance that matches  $R_2$  also matches  $R_1$ .

Lemma 6.3. A single-term relationship-descriptor of the form  $R_1 = (T_1, \ldots, T_n)$  subsumes another single-term relationship-descriptor  $R_2 = (S_1, \ldots, S_n)$  if and only if for each position i, the class descriptor  $T_i$  in  $R_1$  subsumes the class-descriptor  $S_i$  in  $R_2$ .

Definition 6.10. We say that a relationship-descriptor R is in union-normal form if R contains no vector multiplications, and consists of a vector-sum of subtractions of relationship-descriptors.

Consider again the Upgrade relationship in Figure 4. We may represent this relationship in several equivalent ways, depending on the point of view of the user.

$$\begin{array}{lcl} Upgrade_1 & = & (A,V) + (M,C) + (M,V) \\ Upgrade_2 & = & (A,C) - (A-M,C-V) \end{array}$$

The first variant enumerates all valid combinations of arguments, and states that Upgrade is a relationship between a sales agent and a VIP customer, between a manager and a customer, or between a manager and a VIP customer. The second variant states that Upgrade is a relationship between an agent and a customer, with the exception of agents who are not managers and customers who are not VIP.

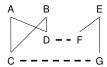


Figure 5: Example of a relationship

DEFINITION 6.11. A relationship-descriptor R is in minimal union-normal form if it is in union-normal form, and if no pairwise subsumption holds among relationship-descriptors in R.

In our running example, the expression  $Upgrade_1$  is transformed into minimal union-normal form by removing the term (M, V) because it is subsumed by both other terms in the expression, by Lemma 6.3.

Relationship-descriptors might be thought of as data types for external applications. External applications typically accept simpler (usually atomic) data types for the attributes; we thus need a principled mechanism for transforming complex relationship-descriptors into such simplified form. We propose to do this by means of a relationship signature: a generalization of the least common subsumer over class-descriptors (see Definition 6.6) to relationship-descriptors. Relationship signature of an n-ary relationship R is obtained by applying  $lcs(T_1, \ldots, T_n)$  to the positive terms in the descriptor for R. For example,

$$sig(Upgrade_1) = (lcs(A, M), lcs(V, C)) = (A, C)$$
 (10)

 $Upgrade_2$  contains a single additive term, (A, C), which is trivially also  $sig(Upgrade_2)$ .

A signature provides a simpler, more concise view of a relationship; it summarizes the relationship by simplifying the types of its arguments. In the Upgrade example, the signature (A,C) simply states that Upgrade is a relationship between a sales agent and a customer. Note, however, that a relationship signature is an approximation, because it admits invalid combinations of agent and customer.

The signature of the Upgrade relationship produces atomic types for each argument. However, this may not always be the case. Consider the binary relationship in Figure 5: R:(C,G)+(D,F). The signature of this relationship is sig(R)=(C+D,F+G): both arguments are of union types. If the external application does not recognize union types, this signature requires further simplification: we need to find, for each argument, the least common subsumer that is atomic. Note that such signatures are not always unique: (A,E) and (B,E) are both valid atomic signatures for R.

#### 7. RELATED WORK

In their seminal paper, Tsalos et al. [17] focus on physical data independence in the relational setting. Deriving alternative physical representations of XML schemas [1] based on cost considerations has been studied in the LegoDB project [3]. The aim of our work is to optimize the conceptual level representation, and then suggest rewrite rules that can translate the resulting schema into a physical representation. Representing schemas conceptually using polynomials allows the user to combine multiple design formalisms, leading to simpler, more compact schemas.

UML [13, 8] supports a rich set of design concepts, and gives multiple alternative design options. While the Schema Polynomials formalism does not support all features of UML, our work is the first attempt at providing conciseness-based design guidelines. In our framework, a design formalism will match a schema, or a part of a schema, if it can express the schema concisely.

The problem of minimizing concept descriptions has been considered in the Description Logics literature. Baader et al [6, 7] consider the problem of using a terminology  $\tau$  to rewrite a concept definition C into an equivalent definition C' that is more concise than C. The motivation for such a rewriting is, like in our work, increased human readability. However, the rewriting methodology is different: terminology-based rewritings minimize concept descriptions one at a time using substitutions, while schema factorization allows for concise representations of schemas as a whole. In [7] the authors show that the size of a least common subsumer expression may be exponential in the size of a terminology.

Yu and Jagadish [22] developed a schema summarization framework, with the goal of concisely representing complex real-life schemas. In addition to generating concise representations, schema factorization can be used to generate multiple alternative representations, thus orienting the schema to the point of view of the user.

The idea of constructing a purely faceted representation and disallowing certain combinations of facets was used by Tzitzikas et al. [18, 19] to address a different kind of problem: finding compact representations of ontological term systems with subsumption relationships between terms.

Dagan and Itai [11] describe a set-based formalism for representing inheritance. We take a similar approach when reasoning about class and relationship-descriptors.

Buneman and Pierce [10] develop a type system for semistructured data that incorporates union types and propose a syntax that allows to operate on the type descriptors in their original compact form, avoiding a possible exponential explosion if the disjunction were unfolded.

#### 8. CONCLUSIONS AND FUTURE WORK

We presented the schema factorization framework: a formal conceptual schema representation language that combines different design formalisms, and allows schema manipulation that exposes the strength of each of these formalisms. Schema factorization is a unifying model that can be used to transform schemas into simpler, more concise representations. The central benefit of schema factorization is in further decoupling physical and conceptual data representations: schema design is elevated to a conceptual level where it is no longer restricted by the idioms available to a particular design formalism.

We presented rewrite rules that can be used to translate conceptual schemas into their relational, object-oriented, and faceted physical representations. We demonstrated the potential of our approach by applying simple heuristics to a large real-life relational schema, and observing a significant improvement in schema compactness.

A schema polynomial can easily represent a logical schema with parts that are relational, object-oriented, or faceted in nature. Our physical representations have so-far focused on target platforms that are either purely relational or purely object-oriented. We plan to study combined platforms in future work. Object-relational databases provide a potential target platform. However, current object-relational systems have limitations, such as the choice to make objects subsidiary to tables, and the absence of multiple inheritance.

We introduced an application on schema polynomials to the representation of relationships with constraints. This approach allows for concise representation of relationships, and enables the user to orient the representation to his point of view. We plan to consider relationship composition in our future work.

In the future, we plan to consider how to extend schema factorization to include more constructs, such as overriding in the object-oriented model. We also plan to design efficient factorization algorithms, and to experimentally evaluate the potential of our methodology for schema integration.

#### 9. REFERENCES

- [1] Extensible markup language (XML). http://www.w3.org/XML/.
- [2] Oracle9i database release 2 (9.2) documentation. http://www.oracle.com/technology/documentation/ oracle9i.html.
- [3] The unified modeling language user guide. 2005.
- [4] A. Aiken, D. Kozen, M. Vardi, and E. Wimmers. The complexity of set constraints. In *CSL*, pages 1–17, 1993.
- [5] P. Atzeni and N. M. Morfuni. Functional dependencies in relations with null values. *Inf. Process. Lett.*, 18(4):233–238, 1984.
- [6] F. Baader, R. K"usters, and R. Molitor. Rewriting concepts using terminologies. In KR, pages 297–308, 2000.
- [7] F. Baader and A.-Y. Turhan. On the problem of computing small representations of least common subsumers. In KR, pages 99–113, 2002.
- [8] G. Booch, J. Rumbaugh, and I. Jacobson. The unified modeling language user guide. Addison-Wesley, 2nd edition, 2005.
- [9] R. K. Brayton, R. L. Rudell, A. L. Sangiovanni-Vincentelli, and A. R. Wang. Multi-level logic optimization and the rectangular covering problem. In *ICCAD*, pages 66–69, 1987.
- [10] P. Buneman and B. Pierce. Union types for semistructured data. In DBPL, pages 184–207, 1999.
- [11] I. Dagan and A. Itai. A set expression based inheritance system. Annals of Mathematics and Artificial Intelligence, (4):269–280, 1991.
- [12] A. Hosangadi, F. Fallah, and R. Kastner. Optimizing polynomial expressions by algebraic factorization and common subexpression elimination. *IEEE Trans. on CAD of Integrated Circuits and Systems*, 25(10):2012–2022, 2006.
- [13] I. Jacobson, G. Booch, and J. Rumbaugh. The Unified Software Development Process. Addison Wesley Longman, 1998.
- [14] M. Levene and G. Loizou. Axiomatisation of functional dependencies in incomplete relations. *Theor. Comput. Sci.*, 206(1-2):283–300, 1998.
- [15] R. Ramakrishnan and J. Gehrke. Database Management Systems. McGraw-Hill, 3rd edition, 2003.
- [16] K. A. Ross and J. Stoyanovich. Schema polynomials

- and applications. Columbia University Technical Report, (cucs-047-07), 2007.
- [17] O. G. Tsatalos, M. H. Solomon, and Y. E. Ioannidis. The GMAP: A versatile tool for physical data independence. VLDB J., 5(2):101–118, 1996.
- [18] Y. Tzitzikas, A. Analyti, and N. Spyratos. Compound term composition algebra: The semantics. J. Data Semantics, 2:58–84, 2005.
- [19] Y. Tzitzikas, A. Analyti, N. Spyratos, and P. Constantopoulos. An algebraic approach for specifying compound terms in faceted taxonomies. In EJC, pages 67–87, 2003.
- [20] C. Umans. The minimum equivalent DNF problem and shortest implicants. J. Comput. Syst. Sci., 63(4):597–611, 2001.
- [21] B. Wynar. Introduction to Cataloging and Classification. Libraries Unlimited, Inc., 8th edition, 1992
- [22] C. Yu and H. V. Jagadish. Schema summarization. In VLDB, pages 319–330, 2006.